

<u>Výzkumné centrum Data – Algoritmy – Rozhodování</u> <u>Research Centre Data – Algorithms – Decision Making</u>

Martin Janžura – Jiří Ivánek (eds.)

# Abstracts of Contributions to 7<sup>th</sup> International Workshop on Data – Algorithms – Decision Making

November 27, 2011 – November 29, 2011 Mariánská, Czech Republic

> Interní publikace DAR – ÚTIA 2011/2 Praha, listopad 2011

# Content

Session 1: Knowledge Processing 1	L
Dreaming About Universal Nonmanipulative Fair Democracy	
Milan Vlach	2
Gernot D. Kleiter	3
Rank of Tensors of l-out-of-k Functions: an Application in Probabilistic Inference	
Jiří Vomlel	1
Session 2: Soft Computing and Fuzzy Modelling	5
A Comparison of FT-smoothing Filter and Nadaraya-Watson Estimator	
Michal Holčapek, Tomáš Tichý	3
From Time Series Analysis to Redundancies in Linguistic Descriptions Antonín Dvořák, Martin Štěpnička, Lenka Vavříčková	7
Linguistic Associations and Dependencies among Them	'
Iva Tomanová, Jiří Kupka	3
Using Fuzzy Reasoning to Improve Engineering Processes Jaroslav Procházka, Cyril Klimeš	a
Session 3: Image Fusion	)
Superresolution Imaging - from Equations to Mobile Applications	
Filip Šroubek, Michal Šorel, Jan Kamenický, Jan Flusser	L
Jiří Jan, Radim Kolář, Libor Kubečka, Jan Odstrčilík, Jiří Gazárek	2
fMRI Image Data Analysis in DAR - a Survey	
Martin Havlíček, Martin Lamoš, Jan Jiří1	3
Session 4: Multiple-Participant Decision-Making14	ł
Can We Learn What We Prefer?	_
Miroslav Kárný, Tatiana V. Guy	Ć
Kamil Dedecius, Vladimíra Sečkárová	3
Probability Density Fusion in Particle Filtering Framework	
Jiří Ajgl, Miroslav Šimandl1	7
Session 5: Transportation Motivated Research	3
Algorithms for Estimation of Vehicle Trajectory during GPS Signal Outages Based on Inertial Sensor	r
Data Jaroslav Machan, Zdeněk Herda, Lenka Pavelková	n
Recent Advances of Sigma Point Methods in Nonlinear Filtering	1
Ondřej Straka	)
Summary of Probabilistic Models with Uniformly Distributed Uncertainty	
Lenka Pavelková	L
Session 6: Decision-Making and Classification22	2
Robustness of Spacing-Based Power Divergence Statistics	
Pavel Boček	3
Divergence-Based Tests of Homogeneity for Spatial Data Tomáš Hobza, Domingo Morales, Leandro Pardo	4
A Survey of Matrix and Tensor Decomposition Methods	-
Petr Tichavský	5

Session 7: Multidimensional Signal Processing and Pattern Recognition26
Analysis of Human Gaze Interactions with Texture and Shape Jiří Filip, Pavel Vácha, Michal Haindl
Dynamic Texture Segmentation
Stanislav Mikeš, Michal Haindl
BTF Rendering in Blender
Martin Hatka, Michal Haindl
Bidirectional Texture Function Simultaneous Autoregressive Model Michal Havlíček, Michal Haindl
Poster Session
Potts Model-Based Texture Synthesis
Václav Remeš, Michal Haindl $\ldots 32$
Texture Recognition using Robust Markovian Features
Pavel Vácha, Michal Haindl
Iris Recognition Mikuláš Krupička, Michal Haindl
Dynamic Texture Modelling
Radek Richtr, Michal Haindl
Progress in Supra-Bayesian Merging of Information
Vladimíra Sečkárová
Decentralization of Fully Probabilistic Control Design using Variational Bayes Approximation Ondřej Tichý, Václav Šmídl
James-Stein Estimator: Aspects and Comparison
Václav Bouček, Miroslav Šimandl
Superfast Superresolution
Filip Šroubek, Jan Kamenický, Peyman Milanfar
Removing the Artifacts from Artwork Cross-Section Images
Miroslav Beneš, Barbara Zitová, Jan Blažek, Janka Hradilová, David Hradil
Jiří Sedlář, Barbara Zitová, Jaromír Kopeček, Tatiana Todorciuc, Irena Kratochvílová
EEG/fMRI Analysis Enhancement using EEG Data Processing
Martin Lamoš, René Labounek, Jiří Jan
Retinal Image Processing and Possibilities of Automated Diagnosis
Radim Kolář, Jan Odstrčilík, Jiří Jan, Miloš Malinský, Vratislav Harabis
Jan Fousek, Radovan Jiřík, Nicole Ruiter, Jiří Jan
Evaluation of Ultrasound-Speed Transmission Tomography
Radovan Jiřík, Igor Peterlík, Jan Fousek, Nicole Ruiter, Jiří Jan $\dots \dots \dots$
Gold Standard Database to Support Evaluation of Fundus Image Segmentation Methods
Jan Odstrčilík, Radim Kolář, Jiři Jan, Attila Budai
Blind Deconvolution and Superresolution for Mobile Phones Jan Kamenický, Filip Šroubek, Jan Flusser
Numerical Analysis of the Rebellious Voter Model
Jan M. Swart, Karel Vrbenský
Forward Simulation of Ultrasonic Fields: A Summary
Dušan Hemzal, Jiří Jan, Radovan Jiřík, Igor Peterlík, Jiří Roleček, Jan Fousek, Jiří Začal $\dots 49$
List of Authors



# $7^{th}$ International Workshop on Data - Algorithms - Decision Making

# SESSION 1. Knowledge Processing

November 27, 2011, Afternoon

# Chairman: Radim Jiroušek

Dreaming About Universal Nonmanipulative Fair Democracy	
Milan Vlach	2
Conditionals in Uncertain Reasoning	
Gernot D. Kleiter	3
Rank of Tensors of l-out-of-k Functions: an Application in Probabilistic Inference	
Jiří Vomlel	4

# Dreaming About Universal Nonmanipulative Fair Democracy

## <sup>1</sup>Vlach Milan

The paper deals with recently proposed frameworks for analyzing functions which map n-tuples of linear orders on a fixed set A to a set of binary relations on A. This framework makes it possible to show that the classical impossibility results of Arrow [1, 2] on *social welfare functions* and that of Gibbard [3] and Satterthwaite [4] on *social choice functions* are special cases of a general impossibility theorem on so called *social aggregators* [5].

- [1] Arrow KJ. A difficulty in the theory of social welfare. J Polit Econ 58: 328-346, 1950.
- [2] Arrow KJ. Social Choice and Individual Values. Yale University Press, second edition, 1963.
- [3] Gibbard A. Manipulation of voting schemes: a general result. Econometrica 41: 587-601, 1973.
- [4] Satterthwaite MA. Strategy-proofness and Arrow's conditions: existence and correspondence theorems for voting procedures and social welfare functions. J Econ Theory 10: 187-217, 1975.
- [5] Eliaz K. Soc Choice Welfare 22317-330 DOI: 10.1007/s00355-003-0291-1, 2004

 $<sup>^1\</sup>mathrm{Kyoto}$  College of Graduate Studies for Informatics,  $\mathit{milan.vlach@mff.cuni.cz}$ 

# Conditionals in Uncertain Reasoning

### <sup>1</sup>Kleiter Gernot D.

The talk consists of

- 1. a short overview of the LogICCC programme of the European Science Foundation and
- 2. a report of our psychological work on uncertain reasoning within this programme.

Our group investigated (i) how people interpret conditional if-then sentences and (ii) the implications of this interpretation for probabilistic reasoning. In a series of experiments involving more than 350 participants we found that most people interpret a conditional if-then sentence as a conditional event and not as a material implication. Correlations with the performance in Wason's four-cards task, with the performance in a working memory task, and with the performance in a probabilistic modus ponens task will be reported.

<sup>&</sup>lt;sup>1</sup>University of Salzburg, Austria, gernot.kleiter@sbg.ac.at

## Rank of Tensors of I-out-of-k Functions: an Application in Probabilistic Inference

### <sup>1</sup>Vomlel Jiří

Bayesian networks are a popular model for reasoning under uncertainty. We study the problem of efficient probabilistic inference with these models when some of the conditional probability tables represent deterministic or noisy  $\ell$ -out-of-k functions. These tables appear naturally in real-world applications when we observe a state of a variable that depends on its parents via an addition or noisy addition relation. We provide a lower bound of the rank and an upper bound for the symmetric border rank of tensors representing  $\ell$ -out-of-k functions. We propose an approximation of tensors representing noisy  $\ell$ -out-of-k functions by a sum of r tensors of rank one, where r is an upper bound of the symmetric border rank of the approximated tensor.

We applied the suggested approximation to probabilistic inference in probabilistic graphical models. We performed experiments with the game of Minesweeper, see Figure 1.



Figure 1: Two screenshots from the game of Minesweeper. The screenshot on the right hand side is taken after the player stepped on a mine. It shows the actual position of mines.

Numerical experiments reveal that we can get a gain in the order of two magnitudes but at the expense of a certain loss of precision. See Figure 2.

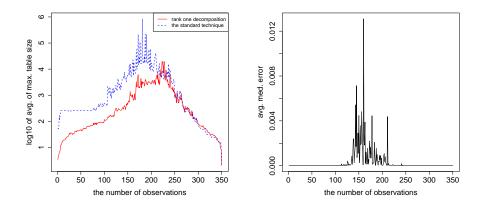


Figure 2: Results of the experiments for the game of Minesweeper on the  $20\times 20$  grid.

<sup>&</sup>lt;sup>1</sup>Inst. of Information Theory and Automation of the AS CR, Department of Decision-Making Theory, vomlel@utia.cas.cz



# $7^{th}$ International Workshop on Data - Algorithms - Decision Making

# SESSION 2. Soft Computing and Fuzzy Modelling

November 27, 2011, Afternoon

# Chairman: Vilém Novák

A Comparison of FT-smoothing Filter and Nadaraya-Watson Estimator	
Michal Holčapek, Tomáš Tichý	6
From Time Series Analysis to Redundancies in Linguistic Descriptions	
Antonín Dvořák, Martin Štěpnička, Lenka Vavříčková	7
Linguistic Associations and Dependencies among Them	
Iva Tomanová, Jiří Kupka	8
Using Fuzzy Reasoning to Improve Engineering Processes	
Jaroslav Procházka, Cyril Klimeš	9

# A Comparison of FT-smoothing Filter and Nadaraya-Watson Estimator

### <sup>1</sup>Holčapek Michal , <sup>2</sup>Tichý Tomáš

Data smoothing is an important step within a data processing allowing one to stress the most important patterns. In literature we can find many different smoothing techniques and filter types. Recently, Holčapek and Tichý in [1, 2] suggested smoothing filters based on fuzzy transform approach introduced by Perfilieva in [5]. For this purpose, a generalization of the concept of fuzzy partition was proposed and the smoothing filter was defined as a combination of the direct discrete fuzzy transform and a slightly modified inverse continuous fuzzy transform. In this presentation we compare the proposed FT-smoothing filter (FT) with the Nadaraya-Watson estimator (NW) (see [3, 6, 4]). We clarify the following approximative relation of both filters by an optimal parameter selection

$$h_{\text{AMSE}}^{\text{FT}} \approx 0.76 h_{\text{AMSE}}^{\text{NW}}.$$
 (1)

This approximative relation enables us to correct the parameters to obtain a similar smoothing function for FT-smoothing filter and Nadaraya-Watson estimator as it is demonstrated in Figure 3.

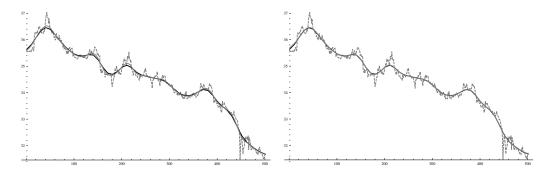


Figure 3: Comparison of  $h^{\text{NW}} = h^{\text{FT}}$  (left) and  $h^{\text{NW}} = 1/0.76h^{\text{FT}}$  (right)

- M. Holčapek and T. Tichý. A probability density function estimation using F-transform. *Kybernetika*, 46(3):447-458, 2010.
- [2] M. Holčapek and T. Tichý. A smoothing filter based on fuzzy transform. Fuzzy Sets Syst., 180(1):69– 97, 2011.
- [3] E.A. Nadaraya. On estimating regression. Theory Probab. Appl., 9(1):141-142, 1964.
- [4] A. Pagan and A. Ullah. Nonparametric Econometrics. Cambridge University Press, New York, 1999.
- [5] I. Perfilieva. Fuzzy transforms: Theory and applications. Fuzzy sets syst., 157(8):993–1023, 2006.
- [6] G.S. Watson. Smooth regression analysis. Sankhya, Series A, 26:359–372, 1964.

 $<sup>^1</sup>$ Centre of Excellence IT4Innovations division of University of Ostrava, Institute for Research and Applications of Fuzzy Modeling, 30. dubna 22, 701 03 Ostrava 1, Czech Republic, michal.holcapek@osu.cz

 $<sup>^2 {\</sup>rm Faculty}$  of Economics VŠB-TU Ostrava, Department of Finance, Sokolská 33, 701 21 Ostrava 1, Czech Republic, tomas.tichy@vsb.cz

# From Time Series Analysis to Redundancies in Linguistic Descriptions

<sup>1</sup>Dvořák Antonín , <sup>2</sup>Štěpnička Martin , <sup>3</sup>Vavříčková Lenka

In this contribution we briefly review the main directions of the research on time series analysis provided by the Institute for Research and Application of Fuzzy Modeling in the last two years and recall main achieved results.

We will show that this application-oriented research led us also to interesting theoretical problems. Particularly, we investigate which fuzzy/linguistic rules are redundant in systems of such rules called linguistic descriptions. This problem mostly occurs in the case when a linguistic description is automatically generated from data and the data contains redundancies. Obviously, existence of such redundant fuzzy rules is not desirable and such rules should be detected and removed [1].

We present a formal definition of redundancy and show that rules which are seemingly redundant can be in fact indispensable. This formal understanding of redundancy, which stresses the fact that original and new linguistic descriptions are equivalent from the point of view of their behavior, is significantly different in comparison with other approaches aiming mainly at a simplification of linguistic descriptions [5, 6] that use various techniques, e.g. rules merging.

The presented results apply for IF-THEN rules which use evaluative linguistic expressions (e.g., *small*, *very big*, etc.) [3] and inference method called *perception-based logical deduction* (PbLD) [4]. However, they are also valid for inference systems which use compatible design choices with PbLD.

- Babuška R. and M. Setnes. Data-driven construction of transparent fuzzy models. In H.B. Verbruggen, H.-J. Zimmermann, and R. Babuška, editors, *Fuzzy Algorithms for Control*, pages 83–106. Academic Kluwer Publ., Boston, 1999.
- [2] A. Dvořák, M. Štěpnička, and L. Vavříčková. Redundancies in systems of fuzzy/linguistic IF-THEN rules. In Proc. EUSFLAT 2011, pages 1022 - 1029. Atlantis Press, Amsterdam-Paris, 2011.
- [3] V. Novák. A comprehensive theory of trichotomous evaluative linguistic expressions. Fuzzy Sets and Systems, 159(22):2939–2969, 2008.
- [4] V. Novák. Perception-based logical deduction. In B. Reusch, editor, Computational Intelligence, Theory and Applications, Advances in Soft Computing, pages 237–250, Berlin, 2005. Springer.
- [5] M. Setnes. Fuzzy rule base simplification using similarity measures. PhD thesis, MSc Thesis. Delft University of Technology, Deflt, Netherlands, 1995.
- [6] M. Setnes, V. Lacrose, and A. Titli. Complexity reduction methods for fuzzy systems. In H.B. Verbruggen, H.-J. Zimmermann, and R. Babuška, editors, *Fuzzy Algorithms for Control*, pages 185–218. Academic Kluwer Publ., Boston, 1999.

<sup>&</sup>lt;sup>2</sup>Centre of Excellence IT4Innovations – Division University of Ostrava – IRAFM, Martin.Stepnicka@osu.cz

 $<sup>{}^{3}\</sup>text{Centre of Excellence IT4Innovations} - \text{Division University of Ostrava} - \text{IRAFM}, \ Lenka. Vavrickova@osu.cz$ 

## Linguistic Associations and Dependencies among Them

## <sup>1</sup>Tomanová Iva , <sup>2</sup>Kupka Jiří

Our work contributes to theoretical background of association analysis. Its task is to extract previously unknown interesting dependencies among attributes. Especially in this work, we were focused on fuzzy association analysis. Advantage of this kind of association analysis is that mined associations can be represented in natural language (e.g., see [1], [2]).

We work with confirmation measures (i.e., support and confidence measures) that determine specific relationships among associations. Good understanding of such relationships is very important - for instance, subsequent work with found associations, creating more efficient algorithms as well as cooperation with the consumer of the data mining process.

For each pair of considered fuzzy confirmation measures we study eight properties. Six of them are motivated by so-called Armstrong axioms that, among other things, can be used for database design (see e.g. [3]) and are also valid in fuzzy attribute logic developed e.g. in [4]. This logic can be applied to data sets similar to ours and, under some additional assumptions, establishes a complete and sound system of associations.

- V. Novák, I. Perfilieva, A. Dvořák, Q. Chen, Q. Wei, P. Yan, *Mining pure linguistic associations from numerical data*, International Journal of Approximate Reasoning, 48:4–22, 2008.
- [2] J. Kupka and I. Tomanová, Some Extensions of Mining of Linguistic Associations, NEURAL NETW WORLD, 20:27–44, 2010.
- [3] W.W. Armstrong, Dependency structures of database relationships, Proceedings of IFIP 1974, (IFIP 1974), pages 580–583, August 5-10, Amsterdam (North- Holland), 1974.
- [4] R. Bělohlávek and V. Vychodil, Fuzzy attribute logic over complete residuated lattices, Journal of Experimental & Theoretical Artificial Intelligence, 18:471–480, 2006.

<sup>&</sup>lt;sup>1</sup>Centre of Excellence IT4Innovations - Division University of Ostrava - Institute for Research and Applications of Fuzzy Modeling, University of Ostrava, *Iva.Tomanova@osu.cz* 

<sup>&</sup>lt;sup>2</sup>Centre of Excellence IT4Innovations - Division University of Ostrava - Institute for Research and Applications of Fuzzy Modeling, University of Ostrava, *Jiri.Kupka@osu.cz* 

# Using Fuzzy Reasoning to Improve Engineering Processes

## $^1\mathrm{Procházka}$ Jaroslav , $^2\mathrm{Klimeš}$ Cyril

This presentation summarizes our work, elaborates and practically evaluates results. Our work was focused on design and implementation of generic decision making tool applicable in different business domains under uncertainty. We have chosen Information System support and maintenance as well as Information Systems security to verify defined model supporting decision making under uncertainty. Mentioned problem domains were chosen based on the fact that vagueness is natural input for those rather engineering formal approaches. In different words, we try to formally describe vague linguistic inputs.

To solve outlined problem, we defined four step model supporting this reasoning. Fuzzy logic is used as a mean of expression of vague terms. The model itself comprises of four following steps:

- Selection of relevant data,
- Application of defined rules,
- The mapping for modeling the effects of admissible solutions,
- The mapping for acceptance of the solution itself.

Thanks to the fact, that the described domain areas are pretty complex in term of input variables, we use hierarchical model to process more input variables. As a tool support we have chosen LFLC 2000 and Fpn2lfln developed in IRAFM (Institute for Research and Applications of Fuzzy Modeling) Ostrava.

This presentation will summarize the sequence model, selected approach, results and applications as well as next steps.

- J. Prochazka, C. Klimes. Operate IT differently. Agile and Lean operations, support and maintenance of IS and IT services (In Czech). Grada, November 2011.
- [2] J. Prochazka. Agile Support and Maintenance of IT Services. Business Systems and Services: Modeling and Development 2010, Springer 2010.
- [3] J. Bartos, J. Prochazka, C. Klimes, et al. FUZZY REASONING MODEL FOR DECISION MAK-ING UNDER UNCERTAINTY. *International conference proceedings MENDEL 2010*, Brno: Brno University of Technology, 2010. pp. 203-209.
- [4] A. Dvorak, H. Habiballa, V. Novak, V. Pavliska. The software package LFLC 2000 its specificity, recent and perspective applications. *Computers in Industry*, Nr. 3/2003, vol. 51, 2003.
- [5] B. Walek, C. Klimes. Fuzzy tool for conceptual modeling under uncertainty. Proceedings of International Conference on Fuzzy Information and Engineering 2011, In print, 2011.
- [6] J. Knybel, J. Prochazka and C. Klimes. Various Process Wizard for Information Systems. Proceedings of the 8th International Conference on Enterprise Information Systems, 2006.

 $<sup>^1 \</sup>mathrm{OASA}$  Computers / University of Ostrava, <code>jaroslav.prochazka@osu.cz</code>

<sup>&</sup>lt;sup>2</sup>OASA Computers / University of Ostrava, cyril.klimes@osu.cz



# $7^{th}$ International Workshop on Data - Algorithms - Decision Making

# SESSION 3. Image Fusion

November 28, 2011, Morning

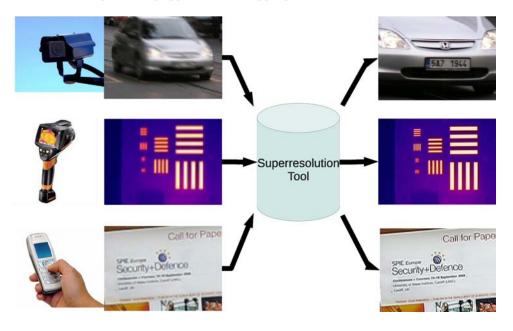
# Chairman: Jan Flusser

Superresolution Imaging - from Equations to Mobile Applications
Filip Šroubek, Michal Šorel, Jan Kamenický, Jan Flusser
Ophthalmological Image Processing and Analysis in DAR - a Survey
Jiří Jan, Radim Kolář, Libor Kubečka, Jan Odstrčilík, Jiří Gazárek
fMRI Image Data Analysis in DAR - a Survey
Martin Havlíček, Martin Lamoš, Jan Jiří

# Superresolution Imaging - from Equations to Mobile Applications

 $^1$ Šroubek Filip ,  $^2$ Šorel Michal ,  $^3$ Kamenický Jan ,  $^4$ Flusser Jan

In the last five years a remarkable improvement has been achieved in methods that perform image restoration, such as, denoising, deconvolution and superresolution. We will provide an brief mathematical background to the problem of superresolution and summarize our contribution [1, 2, 3]. Three different superresolution applications, which were realized in the frame of the DAR project, will be discussed in more detail. First we mention the superresolution and blind deconvolution tool actively used by the Institute of Criminalistics, Prague, which aids criminologists in their video analysis tasks. Then we continue with a short overview of our commercial project for fast superresolution, which is suitable for implementation inside infrared cameras. Finally, we discuss our blind deconvolution implementation for portable devices, such as mobile phones, which can either run as a remote task on a server or can be implemented inside smartphones equipped with an appropriate hardware.



- [1] F. Šroubek, J. Flusser, and M. Šorel. Superresolution and blind deconvolution of video. In *Proceedings* on the 19th International Conference on Pattern Recognition. IEEE, 2008.
- F. Šroubek, J. Kamenický, and J. Flusser. Denoising, deblurring, and superresoluton in mobile phones. In Computational Imaging IX - Proceedings of the SPIE 2011. SPIE, 2011.
- [3] F. Šroubek, G. Cristóbal, and J. Flusser. A unified approach to superresolution and multichannel blind deconvolution. *IEEE Trans. Image Processing*, 16(9):2322–2332, September 2007.

<sup>&</sup>lt;sup>1</sup>UTIA AS ČR, Dept. of Image Processing, *sroubekf@utia.cz* 

<sup>&</sup>lt;sup>2</sup>UTIA AS ČR, Dept. of Image Processing, *sorel@utia.cz* 

 $<sup>^3\</sup>mathrm{UTIA}$  AS ČR, Dept. of Image Processing, kamenik@utia.cz

<sup>&</sup>lt;sup>4</sup>UTIA AS ČR, Dept. of Image Processing, *flusser@utia.cz* 

# Ophthalmological Image Processing and Analysis in DAR - a Survey

<sup>1</sup>Jan Jiří , <sup>2</sup>Kolář Radim , <sup>3</sup>Kubečka Libor , <sup>4</sup>Odstrčilík Jan , <sup>5</sup>Gazárek Jiří

The overview lecture will provide a brief overview of activities of the Brno UT DAR group in medical image analysis, and namely in the application area of ophthalmologic (retinal) image data analysis, during the period of the DAR project.

In order to emphasise the methodological aspects, the individual methods and results are ordered according to consequential phases of processing of the data rather then divided according to individual medical aspects.

The methodologies that will be consecutively mentioned are:

- advanced information based illumination correction in retinal fundus camera images and
- signal-to-noise enhancement by flexibly registered averaging, as pre-processing steps are briefly described;
- mono- and multimodal registration methods developed for specific types of ophthalmological images,
- methods for segmentation of the terminal of the optical nerve bundle, so called optical disc and of retinal vessel tree,
- segmentation and evaluation of autofluorescence areas.
- the designed methods for neural fibre layer detection and evaluation in retinal images, utilising different combined texture analysis approaches and several types of classifiers, are shown as the most important results in this area.

Besides briefly formulating the methods, the results concerning real retinal data in all the areas are shown on figures and shortly commented on at the respective sections.

As the most novel result, a comparison of the neural layer detection of texture analysis in retinal fundus-camera images with the quantitative data on the neural layer thickness, obtained by the modern (though demanding) method of optical coherence tomography, is presented.

The lecture is based primarily on the overview paper [1] and papers referenced there. The newest results are matter of the paper [2].

- [1] J. Jan, R. Kolář, L. Kubečka, J. Odstrčilík, J. Gazárek Fusion Based Analysis of Ophthalmologic Image Data. Kybernetika, Vol. 47 (2011), no.3, pp. 455-481
- [2] J. Gazárek, J. Jan, R. Kolář, J. Odstrčilík Retinal Nerve Fibre Layer Detection in Fundus Camera Images Compared to Results from Optical Coherence Tomography Proc. IEEE conf. ICIIP 2011, Jaypee Univ., Waknaghat (India) 2011

<sup>&</sup>lt;sup>1</sup>Brno University of Technology, FEEC, Department of Biomedical Engineering, jan@feec.vutbr.cz

<sup>&</sup>lt;sup>2</sup>Brno University of Technology, FEEC, Department of Biomedical Engineering, <sup>3</sup>Brno University of Technology, FEEC, Department of Biomedical Engineering,

<sup>&</sup>lt;sup>4</sup>Brno University of Technology, FEEC, Department of Biomedical Engineering,

<sup>&</sup>lt;sup>5</sup>Brno University of Technology, FEEC, Department of Biomedical Engineering,

# fMRI Image Data Analysis in DAR - a Survey

## <sup>1</sup>Havlíček Martin , <sup>2</sup>Lamoš Martin , <sup>3</sup>Jan Jiří

Functional magnetic resonance imaging (fMRI) utilising the blood-oxygen-level- dependent (BOLD) effect as an indicator of local activity is a very useful technique to identify brain regions that are active during perception, cognition, action, and also during rest. Currently, there is a growing interest to study connectivity between different brain regions [2], particularly in the resting-state.

This contribution summarizes a new original approach to problem of indirect relationship between observed hemodynamic response and its cause - the neuronal signal, as this indirect relationship complicates the estimation of effective connectivity (causal influence) between different brain regions from fMRI data [1]. The novelty of this approach is in (generalised nonlinear) blind-deconvolution technique that allows estimation of the endogenous neuronal signals (system inputs) from measured hemodynamic responses (system outputs). Thus, it enables a fully data-driven evaluation of effective connectivity on neuronal level, even though only fMRI hemodynamic responses are observed. The solution to this difficult inverse problem based on the Friston's model of BOLD signal generation from neural signals is obtained through a nonlinear recursive Bayesian estimation framework for joint estimation of hidden model states and parameters [3].

The method for solving the inversion problem uses a square-root form of a nonlinear cubature Kalman filtering and cubature Rauch-Tung-Striebel smoothing extended to a joint estimation problem defined as a simultaneous estimation of states and parameters in a sequential manner. The method is designed particularly for continuous-discrete systems and obtains an accurate and stable solution to model discretisation by combining nonlinear (cubature) filtering with local linearization. Moreover, the inversion method is equipped with the adaptive estimation of measurement, state, and parameter noise statistics.

The whole process is divided into three consecutive steps:

- Single time-course model inversion; i.e. estimation of the neuronal signal from a single run of the measured fMRI signal.
- Generalisation of the proposed approach and its application to multiple fMRI time-courses measured at different brain locations in order to enable the estimation of coupling parameters of a neuronal interaction model; i.e. estimation of effective connectivity in the brain.
- Validation of the proposed approach by using both simulated and empirical fMRI data.

The method in the second step represents a novel stochastic treatment of the dynamic causal modelling, which makes it distinct from any previously introduced approach. This part also deals with methods for Bayesian model selection and proposes a technique for detection of irrelevant connectivity parameters to achieve improved performance of the parameter estimation.

Results which are obtained by the above mentioned approach demonstrate robust and very good performance.

Based on this method of modelling we are starting to deal with the topical problem of data fusion from electroencephalography and from functional magnetic resonance imaging.

- M. Havlicek, K. J. Friston, J. Jan, M. Brazdil, V. D. Calhoun Dynamic modeling of neuronal responses in fMRI using cubature Kalman filtering. *NeuroImage*, 56:2109–2128, 2011.
- [2] M. Havlicek, J. Jan, M. Brazdil, V. D. Calhoun Dynamic Granger causality based on Kalman filter for evaluation of functional network connectivity in fMRI data. *NeuroImage*, 53:65–77, 2010.
- [3] M. Havlicek, J. Jan, M. Brazdil, V. D. Calhoun Deconvolution of neuronal signal from hemodynamic response. *IEEE ICASSP*, 617–620, 2011.

<sup>&</sup>lt;sup>1</sup>Brno University of Technology, Department of Biomedical Engineering, havlicekmartin@gmail.com

<sup>&</sup>lt;sup>2</sup>Brno University of Technology, Department of Biomedical Engineering, lamos@feec.vutbr.cz

<sup>&</sup>lt;sup>3</sup>Brno University of Technology, Department of Biomedical Engineering, *jan@feec.vutbr.cz* 



# $7^{th}$ International Workshop on Data - Algorithms - Decision Making

# SESSION 4. Multiple-Participant Decision-Making

November 28, 2011, Morning

# Chairman: Miroslav Šimandl

Can We Learn What We Prefer?	
Miroslav Kárný, Tatiana V. Guy	15
Decentralized Distributed Bayesian Estimation	
Kamil Dedecius, Vladimíra Sečkárová	. 16
Probability Density Fusion in Particle Filtering Framework	
Jiří Ajgl, Miroslav Šimandl	17

## Can We Learn What We Prefer?

## <sup>1</sup>Kárný Miroslav , <sup>2</sup>Guy Tatiana V.

Decision making (DM) of multiple interacting participants under uncertainty can be viewed as a collection of selfish interacting participants. An applicable theory should support both elicitation of their individual knowledge, preferences and information offered by neighbours into a quantitative description needed for a design of an optimal DM strategy. The support of preference elicitation is the least developed one. The talk focuses on this problem and assumes that the supported participant: i) uses so-called fully probabilistic design [2], which expresses preferences via an ideal distribution of closed-loop behaviour; ii) provides a full ordering of respective scalar preference-determining attributes; iii) has a probabilistic model of the environment it interacts with; iv) has a probabilistic description of closed decision loop describing either its personal past or a closed-loop behaviour of a group, which the participant is willing to mimic.

Under these conditions, it is possible to automatically construct the needed ideal distribution using so-called optimistic ideal distribution and by employing axiomatically justified minimum cross-entropy principle [6]. The needed models (of the environment and of the past closed-loop behaviour) can be gradually improved using both the standard Bayesian learning [1] and the merging with models offered by neighbours [3, 4]. Consequently, the ideal distribution can be learnt from data while taking into account preferences of neighbours.

Any standard Bayesian decision making, determined by the environment model and utility, can be arbitrarily well approximated by the fully probabilistic design [3]. Thus, the methodology (developed for the fully probabilistic design) to a significant extent solves the problem unsolved within the standard set up. Among others, it provides both the justified functional form of the utility and its parameters.

### References

- [1] J.O. Berger. Statistical Decision Theory and Bayesian Analysis. Springer, New York, 1985.
- [2] M. Kárný and T. V. Guy. Fully probabilistic control design. Systems & Control Letters, 55(4):259–265, 2006.
- [3] M. Kárný, T. V. Guy, A. Bodini, and F. Ruggeri. Cooperation via sharing of probabilistic information. Int. J. of Computational Intelligence Studies, pages 139–162, 2009.
- [4] M. Kárný and T.V. Guy. Sharing of knowledge and preferences among imperfect Bayesian participants. In Proc. of the NIPS Workshop 'Decision Making with Multiple Imperfect Decision Makers', 2010.
- [5] M. Kárný and T. Kroupa. Axiomatisation of fully probabilistic design. Information Sciences, 2011. DOI=10.1016/j.ins.2011.09.018.
- [6] J. Shore and R. Johnson. Axiomatic derivation of the principle of maximum entropy and the principle of minimum cross-entropy. *IEEE Transactions on Information Theory*, 26(1):26–37, 1980.

#### Acknowledgement

This research has been partially supported by MŠMT 1M0572 and GAČR 102/08/0567.

 $<sup>^1 {\</sup>rm Institute}$  of Information Theory and Automation, Academy of Sciences of the Czech Republic, Adaptive Systems Department, school@utia.cas.cz

 $<sup>^2 {\</sup>rm Institute}$  of Information Theory and Automation, Academy of Sciences of the Czech Republic, Adaptive Systems Department, guy@utia.cas.cz

## Decentralized Distributed Bayesian Estimation

## <sup>1</sup>Dedecius Kamil , <sup>2</sup>Sečkárová Vladimíra

The increasing spatial complexity of modern adaptive wireless and sensor networks and the diversity of its elements call for reliable estimation of several variables of interest. In most regular cases it can be naturally assumed that each participating element carries (to some degree) valid information about these variables and that they could potentially benefit from cooperation and information sharing. We will refer to this *modus operandi* as the distributed estimation [1].

The problem has attained certain attention during past few decades, resulting in several methods, e.g. [2, 3, 4, 5, 6]. The popular and widely used centralized distributed estimation, in which the network nodes communicate their measurements with a single specialized point suffers from high communication overheads and represents a potentially dangerous concept with a single point of failure needing special treatment [5]. The presented distributed estimation method is its decentralized counterpart. Its philosophy is motivated by saving as much resources (time, energy, communication resources...) as possible without significantly decreasing the estimation quality.

The basic setting of the decentralized estimation method put the following limitation on the internodal communication: it divides the network into smaller overlapping units (called closed neighbourhoods, Fig. 4) consisting of a node and its adjacent neighbours. This node is allowed to exchange data (measurements, regressors...) only within its closed neighbourhood. The Bayesian formulation of the problem and

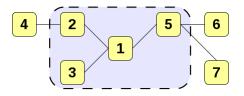


Figure 4: Example of a closed neighbourhood of node 1.

its solution abstracts from any particular model case. This leads to a very scalable and universal method, applicable to a wide class of different models. A particularly interesting case – the Gaussian regressive model – is derived as an example. It coincides with the diffusion recursive least-squares algorithm [5], which proves the method feasibility.

- J. N. Tsitsiklis. Problems in decentralized decision making and computation. Massachusetts Institute of Technology, Cambridge, MA, 1984
- [2] J. N. Tsitsiklis, D. P. Bertsekas, and M. Athans. Distributed asynchronous deterministic and stochastic gradient optimization algorithms. IEEE Trans. Autom. Control, 9:803–812, 1986.
- [3] H. Kushner and G. Yin. Asymptotic properties of distributed and communicating stochastic approximation algorithms. Siam J. Control and Optimization, 25(5):1266–1290, 1987.
- [4] S. Kar, J.M.F. Moura and K. Ramanan. Distributed parameter estimation in sensor networks: nonlinear observation models and imperfect communication. ArXiv.org, 2008.
- [5] F.S. Cattivelli, C.G. Lopes, and Ali Sayed. Diffusion recursive Least-Squares for distributed estimation over adaptive networks. IEEE Transactions on Signal Processing, 56(5):1865–1877, May 2008.
- [6] F.S. Cattivelli and A.H. Sayed. Diffusion LMS strategies for distributed estimation. IEEE Transactions on Signal Processing, 58(3):1035–1048, 2010.

<sup>&</sup>lt;sup>1</sup>ÚTIA AV ČR, Department of Adaptive Systems, dedecius@utia.cas.cz

 $<sup>^2 \</sup>rm \acute{U}TIA$  AV ČR, Department of Adaptive Systems, seckarov@utia.cas.cz

# Probability Density Fusion in Particle Filtering Framework

## <sup>1</sup>Ajgl Jiří , <sup>2</sup>Šimandl Miroslav

The classic state estimation uses measured data to estimate the state of a dynamic stochastic system. The multisensor formulation [2] of the problem introduces a new dimension to explore. Supposing the individual sensors or groups of sensors are equipped with their own estimator, various local estimates conditioned by the corresponding local data are produced. Combining the local estimates in a fusing estimator in order to obtain a global estimate is the task of the information fusion.

The centralised estimate is such estimate that is equal to the estimate obtained by exploiting the sensor data directly at the fusing estimator. Typically, it is impossible to obtain the centralised estimate based on the local estimates. Local knowledge of the problem, measurement noise dependence across sensors or multiple use of an estimate due to the multipath information propagation are the main reasons for that. A conservative fusion [4] combines the local estimates in the way the information corresponding to the state is not overestimated. The solution for Gaussian densities is known [5], [8] and it is given by the weighted geometric mean of the local Gaussian densities.

Particle filtering [3], [6] is a popular technique that is based on Monte Carlo simulation. Its main advantage is that it can cope with general probability densities. Therefore, there arises a question how to implement the fusion of the local densities that are provided by the local particle filters. A conversion of the density representation is proposed in [7]. The previous work [1] of the authors deals with the fusion without the need to leave the particle framework. However, there are several weak spots that have to be treated carefully.

This contribution focuses on the probability density fusion in the particle filtering framework. The different samples corresponding to different local densities form the problem essence. The individual steps of the solution and possible modifications of them are discussed. New perspective is offered and the directions of the further research are outlined.

- J. Ajgl and M. Šimandl. Particle based probability density fusion with differential shannon entropy criterion. In *Proceedings of the 14th International Conference on Information Fusion*, Chicago, IL, USA, July 2011.
- [2] Y. Bar-Shalom and W. D. Blair, editors. *Multitarget-Multisensor Tracking: Application and Advances*, volume III. Artech House, 2000.
- [3] A. Doucet, N. de Freitas, and N. Gordon, editors. Sequential Monte Carlo Methods in Practice. Statistics for Engineering and Information Science. Springer, 2001.
- [4] S. J. Julier, T. Bailey, and J. K. Uhlmann. Using exponential mixture models for suboptimal distributed data fusion. In *Proceedings of the 2006 IEEE Nonlinear Statistical Signal Processing Work*shop, pages 160–163, Cambridge, UK, September 2006.
- [5] S. J. Julier and J. K. Uhlmann. *Handbook of multisensor data fusion*, chapter General Decentralized Data Fusion with Covariance Intersection. CRC Press, 2001.
- [6] M. Klaas, N. de Freitas, and A. Doucet. Toward practical N<sup>2</sup> monte carlo : the marginal particle filter. In *Proceedings of the 21st Conference on Uncertainty in Artificial Intelligence*, pages 308–315, Arlington, Virginia, USA, 2005.
- [7] L.-L. Ong, T. Bailey, H. Durrant-Whyte, and B. Upcroft. Decentralised particle filtering for multiple target tracking in wireless sensor networks. In *Proceedings of the 11th International Conference on Information Fusion*, pages 342–349, Cologne, Germany, 2008.
- [8] J. K. Uhlmann. Covariance consistency methods for fault-tolerant distributed data fusion. Information Fusion, 4(3):201–215, September 2003.

<sup>&</sup>lt;sup>1</sup>University of West Bohemia, Department of Cybernetics, *jiriajgl@kky.zcu.cz* 

<sup>&</sup>lt;sup>2</sup>University of West Bohemia, Department of Cybernetics, *simandl@kky.zcu.cz* 



# $7^{th}$ International Workshop on Data - Algorithms - Decision Making

# SESSION 5. Control under Uncertainty

November 28, 2011, Afternoon

# Chairman: Miroslav Kárný

Algorithms for Estimation of Vehicle Trajectory during GPS Signal Outages Based on Inertial Sensor Data

Jaroslav Machan, Zdeněk Herda, Lenka Pavelková1	9
Recent Advances of Sigma Point Methods in Nonlinear Filtering	
Ondřej Straka	20
Summary of Probabilistic Models with Uniformly Distributed Uncertainty	
Lenka Pavelková	$^{\prime 1}$

# Algorithms for Estimation of Vehicle Trajectory during GPS Signal Outages Based on Inertial Sensor Data

 $^1\mathrm{Machan}$  Jaroslav ,  $^2\mathrm{Herda}$  Zdeněk ,  $^3\mathrm{Pavelková}$  Lenka

The Institute of Information Theory and Automation works with Škoda Auto, a.s. on the joint project under the DAR centre. The main aim of this project is to refine the information about the moving vehicle position obtained from global positioning system (GPS). In the case of signal outage, GPS does not work properly. During this outage, the vehicle position is estimated.

The estimation is based on the principle of the inertial navigation (INS), i.e., the following kinematic relationships are utilized

$$s = \int v(t) dt; \quad v = \int a(t) dt; \quad \varphi = \int \omega(t) dt$$

where t means time, s is travelled distance, v is velocity, a is acceleration,  $\varphi$  is azimuth and  $\omega$  is angular velocity.

Data required for the estimation are obtained from the following sources: (i) controller-area network (CAN) that provides a data from the vehicle sensors; (ii) external device that provides an acceleration and an angular velocity in the three axes from MEMS sensors; (iii) GPS navigation. All above mentioned devices are tightly connected with the vehicle. Therefore, the INS is called a strap down one.

Using INS data, the position is computed by integration and related computation error continuously grows. It means that the input data have to be very precise. Therefore, the big part of the project deals with processing of measured data and with choice of the most suitable ones from the position estimation point of view.

The vehicle position is estimated using a stochastic state-space model with uniformly distributed noise. The Bayesian approach is applied to obtain position estimates.

The mentioned model utilizes vehicle velocity and azimuth as inputs. The input data are preprocessed by separate pre-processing program. The way of data preprocessing depends on the current driving mode of the vehicle. In the presentation, resulting courses of the used input data are discussed together with estimated vehicle position.

To obtain required data, many rides both on the testing polygon and on the real road were realized. Data from the testing polygon contain no outages. Therefore, simulated outages are used in experiments. On the other side, the real road data were intentionally measured in the area where the GPS signal outage occurs. So, the position estimation could be verified under real condition.

- [1] S. Corrigan Introduction to the Controller Area Network (CAN). Application Report, Texas Instruments Inc., 2008.
- [2] P. Lukáč Inertial navigation systems based on MEMS, in Slovak. Košice, 2007.
- [3] L. Pavelková. Nonlinear bayesian state filtering with missing measurements and bounded uncertainty and its application to vehicle position estimation. *Kybernetika*, 47:370–384, 2011.

<sup>&</sup>lt;sup>1</sup>Škoda Auto, a.s., *jaroslav.machan@skoda-auto.cz* 

<sup>&</sup>lt;sup>2</sup>Škoda Auto, a.s., *zdenek.herda@gmail.com* 

<sup>&</sup>lt;sup>3</sup>Institute of Information Theory and Automation, Adaptive Systems Department, pavelkov@utia.cas.cz

## Recent Advances of Sigma Point Methods in Nonlinear Filtering

### <sup>1</sup>Straka Ondřej

The presentation deals with state estimation of nonlinear stochastic systems, which plays an indispensable role in fields such as tracking, navigation, signal processing and decision making.

The aim of state estimation is to find an estimate of state, which is not completely measurable, using a set of measured data. Although a complete description of the state estimate is given by the probability density function of the state, which can be computed by the Bayesian recursive relations, in many cases the objective of the estimation is only a point estimate of the state. The point estimate is usually obtained by minimizing the mean squared error criterion, which leads to the conditional mean of the state conditioned by the measurements.

Unfortunately, the mean is available in closed form for a few special cases only, such as the linear systems with Gaussian noises. For this case, the solution is provided in the seminal paper of Kalman [1]. If the system is nonlinear, an approximate solution such as the extended Kalman filter (EKF) [2] is usually used.

In the last decade, a new approach to state estimation has appeared. Instead of linearizing the nonlinear functions by the Taylor series used in the EKF, this new approach utilizes stochastic linearization. The stochastic linearization approximates a random variable by a set of deterministically chosen points, called sigma point, and uses them to obtain first and second moments of a nonlinear transformation of the random variable. The method is called sigma-point method and is utilized withing the sigma point filters such as the unscented Kalman filter [3, 4], cubature Kalman filter or Gauss-Hermite quadrature filter.

The goal of the presentation is to introduce recent advances of the method. First, the placement of the sigma points will be analyzed with a special focus on accuracy of the approximation. To increase the accuracy, an adaptation technique will be proposed to adjust placement of the points [5]. Second, the disadvantage of the deterministic placement of the points will be analyzed and a randomized version of the technique will be introduced to eliminate the disadvantage [6]. Both techniques, when used within the sigma point filters, lead to higher quality of the state estimate.

- R. E. Kalman, A New Approach to Linear Filtering and Prediction Problems. Transactions of the ASME-Journal of Basic Engineering, vol. 82, no. Series D, pp.35–45, 1960.
- [2] B. D. O. Anderson and S. B. Moore, *Optimal Filtering*. New Jersey: Prentice Hall Ins.: Englewood Cliffs, 1979.
- [3] S. J. Julier, J. K. Uhlmann, and H. F. Durrant-Whyte, A new method for the nonlinear transformation of means and covariances in filters and estimators. *IEEE Transactions on Automatic Control*, vol. 45, no. 3, pp. 477–482, 2000.
- M. Simandl and J. Dunik. Derivative-free estimation methods: New results and performance analysis. Automatica, vol. 45, no. 7, pp. 1749–1757, 2009.
- [5] J. Dunik, M. Simandl, and O. Straka, Adaptive choice of scaling parameter in derivative-free local filters. in *Proceedings of 2010 International Conference on Information Fusion*, Edinburgh, Great Britain, 2010.
- [6] O. Straka, J. Dunik, and M. Simandl, The Development of Randomised Unscented Kalman Filter. in Proceedings of the 18th IFAC World congress, Milan, Italy, 2011.

 $<sup>^1</sup>$ University of West Bohemia, Department of Cybernetics, Research Centre Data - Algorithms - Decision Making, straka30@kky.zcu.cz

## Summary of Probabilistic Models with Uniformly Distributed Uncertainty

### <sup>1</sup>Pavelková Lenka

Recursive estimation is an important part of the adaptive decision making tasks such as prediction and adaptive control. Adaptivity is based on the on-line learning of the underlying local model.

The system is often modelled by black-box, locally valid models. Autoregressive model with exogenous inputs (ARX) is an important representative of this model class. Uncertainty of the model is expressed by the noise that is white, zero mean and has time-invariant variance. Mostly, the noise is assumed to be normal. It induces least squares as the adequate estimation procedure. Light tails of the normal distribution imply that its unbounded support can often be accepted as a reasonable approximation of reality, which is mostly bounded.

To get more precise model, unobservable quantities (states) are to be considered. The system is then described by the state space model and the subtask of the state filtering arises. Considering normal noises in the model, Kalman filtering is the first-option method for its addressing.

In some case, however, the assumption of the noise normality is unrealistic or do not fit subsequent processing, for instance, robust control design. Then, techniques similar to those dealing with unknownbut-bounded equation errors are used. They often intentionally give up stochastic interpretation of the innovations and develop and analyze various algorithms of a min-max type. The resulting algorithms are definitely useful. But the related decision-making tasks are unnecessarily difficult because of the missing statistical tools. Thus, it makes sense to address the discussed estimation and filtering within the "classical" probabilistic setting.

The presentation summarizes results of the research of both ARX and state space models under the assumption that noises are bounded but stays within the standard, here Bayesian, estimation setup by assuming their uniform distribution. The proposed uniform models are compared with their normal counterparts.

- M. Kárný et al. Optimized Bayesian Dynamic Advising: Theory and Algorithms. London, Springer, 2005.
- [2] L. Pavelková, M. Kárný, and V. Šmídl. Towards bayesian filtering on restricted support. In Proceedings of the NSSPW'06 Workshop, pages 1–4. University of Cambridge, 2006.
- [3] M. Kárný and L. Pavelková. Projection-based Bayesian recursive estimation of ARX model with uniform innovations. Systems and Control Letters, 56:646–655, 2007.
- [4] L. Pavelková. Estimation of Models with Uniform Innovations and its Application on Traffic Data. PhD thesis, 2008.
- [5] L. Pavelková. Swapping based joint estimation of uniform state model. In 2009 IEEE/SP 15th Workshop on Statistical Signal Processing. Research Publishing Services, 2009.
- [6] L. Pavelková. Nonlinear bayesian state filtering with missing measurements and bounded noise and its application to vehicle position estimation. *Kybernetika*, 47(3 (2011)):370–384, 2011.
- [7] L. Pavelková. Vehicle position estimation using GPS/CAN data based on nonlinear programming. In Whidborne J. F. and Willis P., editors, *Proceedings of the 13th IASTED International Conference* on Intelligent Systems and Control, 2011.

 $<sup>^{1}</sup>$ Institute of Information Theory and Automation, Adaptive Systems Department, *pavelkov@utia.cas.cz* 



# $7^{th}$ International Workshop on Data - Algorithms - Decision Making

# SESSION 6. Decision-Making and Classification

November 28, 2011, Afternoon

# Chairman: Martin Janžura

Robustness of Spacing-Based Power Divergence Statistics	
Pavel Boček	23
Divergence-Based Tests of Homogeneity for Spatial Data	
Tomáš Hobza, Domingo Morales, Leandro Pardo	24
A Survey of Matrix and Tensor Decomposition Methods	
Petr Tichavský	25

# Robustness of Spacing-Based Power Divergence Statistics

### <sup>1</sup>Boček Pavel

The robustness of spacing-based power divergence statistics, based on the asymptotic results introduced in [1, 2], are studied. The generated data, with normal distribution and contamination from 5 to 40 percent, are used for the computation of the statistics for selected representative orders of  $\alpha > -1/2$ . Rejection of hypothesis H0 was used as criterion for robustness. New version of program package PODI-STAT [3] was developed for the computation of the simulation study.

- [1] I. Vajda and E.C. van der Meulen. Limit theorems and asymptotic equivalence for a class of spacingsbased  $\phi$ -disparity statistics. Abstract, Prague Stochastics 2010.
- [2] I. Vajda and E.C. van der Meulen. Goodness-of-fit Criteria based on Observations Quantized by Hypothetical and Empirical Percentiles. Chapter 23 of Handbook of Fitting Statistical Distributions with R (eds. Z.Karian and E.J.Dudewicz), CRC Press, 2010.
- [3] P. Boček and I. Vajda and E.C. van der Meulen. Asymptotic properties and numerical comparison spacings-based power divergence statistics. Abstract, *Prague Stochastics 2010*.

 $<sup>^1 {\</sup>rm \acute{U}TIA}$  AVČR, Czech Republic, bocek@utia.cas.cz

# Divergence-Based Tests of Homogeneity for Spatial Data

<sup>1</sup>Hobza Tomáš , <sup>2</sup>Morales Domingo , <sup>3</sup>Pardo Leandro

The problem of testing homogeneity in contingency tables when the data are spatially correlated is considered. We derive statistics defined as divergences between unrestricted and restricted estimated joint cell probabilities and we show that they are asymptotically distributed as linear combinations of chisquare random variables under the null hypothesis of homogeneity. Monte Carlo simulation experiments are carried out to investigate the behavior of the new divergence test statistics and to make comparisons with the statistics that do not take into account the spatial correlation. We show that some of the introduced divergence test statistics have a significantly better behavior than the classical chi-square one for the problem under consideration when we compare them on the basis of the simulated sizes and powers.

- A. Cerioli (2002). Test of homogeneity for spatial populations. Statistics & Probability Letters, 58, 123-130.
- [2] N. Cressie (1993). Statistics for Spatial Data. John Wiley. New York.
- [3] L. Pardo (2006). Statistical Inference based on divergence measures. Chapman & Hall.
- [4] I. Vajda (1989). Theory of Statistical Inference and Information. Kluwer. Dordrecht.

 $<sup>^1 {\</sup>rm Institute}$  of Information Theory and Automation, Department of Stochastic Informatics, hobza@fjfi.cvut.cz  $^2 {\rm University}$  of Miguel Hernández, Operational Research Center, d.morales@umh.es

<sup>&</sup>lt;sup>3</sup>Complutense University of Madrid, Department of Statistics and Operations Research, lpardo@mat.ucm.es

# A Survey of Matrix and Tensor Decomposition Methods

### <sup>1</sup>Tichavský Petr

Tensor decompositions and factorizations provide natural representations for multidimensional data by capturing multi-linear and multi-aspect structures in a much lower dimensions. Nowadays, tensor have been becoming increasingly important in applications across diverse disciplines, especially signal processing, data mining, feature extraction, classification and multi-way clustering.

In this talk, we present a survey of existing tensor decomposition models and methods which include the parallel factor (canonical decomposition) and Tucker decomposition of tensors, nonnegative matrix/tensor factorizations, convolutive matrix/tensor factorizations, and Kronecker matrix/tensor factorizations. Examples of utilization of these factorizations in image and music analysis will be provided.

- Berry, M., Browne, M., Langville, A., Pauca, P., Plemmons, R. Algorithms and applications for approximate nonnegative matrix factorization. *Computational Statistics and Data Analysis* 52(1), 155-173, 2007.
- [2] Cichocki, A., Zdunek, R., Phan, A.H., Amari, S. Nonnegative Matrix and Tensor Factorizations: Applications to Exploratory Multi-way Data Analysis and Blind Source Separation.. Wiley, Chichester, 2009.
- [3] Lee, D.D., Seung, H.S. Algorithms for Nonnegative Matrix Factorization. Volume 13. MIT Press, 2001.
- [4] Wang, W., Cichocki, A., Chambers, J.A. A multiplicative algorithm for convolutive nonnegative matrix factorization based on squared Euclidean distance. *IEEE Transactions on Signal Processing*, 57(7): 2858-2864, 2009.

<sup>&</sup>lt;sup>1</sup>Institute of Information Theory and Automation, tichavsk@utia.cas.cz



# $7^{th}$ International Workshop on Data - Algorithms - Decision Making

# Session 7.

# Multidimensional Signal Processing and Pattern Recognition

November 29, 2011, Morning

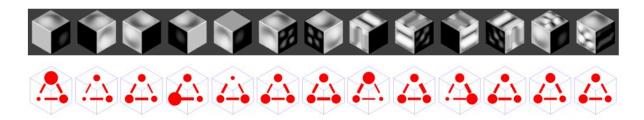
# Chairman: Michal Haindl

Analysis of Human Gaze Interactions with Texture and Shape
Jiří Filip, Pavel Vácha, Michal Haindl
Dynamic Texture Segmentation
Stanislav Mikeš, Michal Haindl
BTF Rendering in Blender
Martin Hatka, Michal Haindl
Bidirectional Texture Function Simultaneous Autoregressive Model
Michal Havlíček, Michal Haindl

# Analysis of Human Gaze Interactions with Texture and Shape

 $^{1}$ Filip Jiří  $, ^{2}$ Vácha Pavel  $, ^{3}$ Haindl Michal

Understanding of human perception of textured materials is one of the most difficult tasks of computer vision. In this paper we designed a strictly controlled psychophysical experiment with stimuli featuring different combinations of shape, illumination directions and surface texture. Appearance of five tested materials was represented by measured view and illumination dependent Bidirectional Texture Functions. Twelve subjects participated in visual search task - to find which of four identical three dimensional objects had its texture modified. We investigated the effect of shape, texture and illumination direction on subjects attention. We are not looking at low level salience, as the task is to make a high level quality judgment. Our results revealed several interesting aspects of human perception of different textured materials and, surface shapes.



Geometry significantly influences human gaze attention to texture. Intra-cube (second row) saccades (gaze shifts) and fixations for all tested cube poses (first row). Thickness of red lines (inter-face saccades) and dots (intra-face fixations) represent a number of saccades/fixations.

#### References

 Filip J., Vacha P., Haindl. M Analysis of Human Gaze Interactions with Texture and Shape. To appear in proceedings of MUSCLE International Workshop on Computational Intelligence for Multimedia Understanding, 2011.

<sup>&</sup>lt;sup>1</sup>ÚTIA AV ČR, Pattern Recognition Department, filipj@utia.cz

 $<sup>^{2}</sup>$ ÚTIA AV ČR, Pattern Recognition Department, vacha@utia.cz

<sup>&</sup>lt;sup>3</sup>ÚTIA AV ČR, Pattern Recognition Department, haindl@utia.cz

# Dynamic Texture Segmentation

## <sup>1</sup>Mikeš Stanislav , <sup>2</sup>Haindl Michal

An unsupervised multi-spectral dynamic textures segmenter with unknown number of classes is presented. Multi-spectral textured frames from segmented video mosaics are locally represented by illumination invariants derived from four directional causal multispectral Markovian models recursively evaluated for each pixel. The single frame segmentation part of the algorithm is based on the underlying Gaussian mixture model and starts with a segmentation estimate from the previous video frame which is subsequently adaptively modified. The performance of the presented method is extensively tested on the Prague segmentation benchmark using the commonest segmentation criteria.




Figure 5: Selected dynamic mosaic frames (0, 125, 249) and their corresponding ground truth.

- M. Haindl, S. Mikeš and P. Vácha, "Illumination Invariant Unsupervised Segmenter," in *Proceedings* of the International Conference on Image Processing, ICIP 2009, Los Alamitos, November 2009, IEEE Computer Society.
- [2] M. Haindl and S. Mikeš, "Texture segmentation benchmark," in Proceedings of the 19th International Conference on Pattern Recognition, ICPR 2008, Los Alamitos, December 2008, pp. 1–4, IEEE Computer Society.
- [3] R. Peteri, S. Fazekas, M. J. Huiskes, "DynTex: A Comprehensive Database of Dynamic Textures," in *Pattern Recognition Letters*, Vol. 31, no. 12, 2010.

<sup>&</sup>lt;sup>1</sup>Institute of Information Theory and Automation of the ASCR, Department of Pattern Recognition, *xaos@utia.cz* 

 $<sup>^2</sup>$ Institute of Information Theory and Automation of the ASCR, Department of Pattern Recognition, haindl@utia.cz

# BTF Rendering in Blender

## $^{1}\mathsf{Hatka}$ Martin , $^{2}\mathsf{Haindl}$ Michal

Bidirectional texture function (BTF) is 7D function of planar coordinates, spectral coordinate, and viewing and illumination angles, respectively. BTF is the recent most advanced representation of visual properties of surface materials. Unlike smooth textures, it specifies their altering appearance due to varying illumination and viewing conditions. This BTF visual appearance dependency on viewing and illumination conditions significantly complicates not only its acquisition, representation, and modeling but also makes its rendering noticeably more demanding. BTF textures are acquired by costly measurements of real materials and their subsequent nontrivial processing. While several techniques for measurement or processing of BTF textures have been described already, there is no environment allowing to support BTF texture rendering. The plugin benefits from our previously developed BTF Roller texture enlargement method which is integral part of its implementation. The presented plugin allows to create realistic computer animations with additional BTF textures of any required size mapped onto an object surfaces while the other functionality of Blender retains.




Figure 6: Drapery 3D model created and textured using UV-mapping in Blender can be easily coated with BTF texture thanks to our BTF texture plugin.

#### References

 Martin Hatka and Michal Haindl. BTF Rendering in Blender. Proc. VRCAI 2011, Hong Kong, ACM, 2011.

 $<sup>^{1}</sup>$ Institute of Information Theory and Automation of the ASCR, Department of Pattern Recognition, hatka@utia.cz

 $<sup>^{2}</sup>$ Institute of Information Theory and Automation of the ASCR, Department of Pattern Recognition, haindl@utia.cz

# Bidirectional Texture Function Simultaneous Autoregressive Model

## <sup>1</sup>Havlíček Michal , <sup>2</sup>Haindl Michal

The Bidirectional Texture Function (BTF) is the recent most advanced representation of visual properties of surface materials. It specifies their altering appearance due to varying illumination and viewing conditions. Corresponding huge BTF measurements require a mathematical representation allowing simultaneously extremal compression as well as high visual fidelity. We present a novel Markovian BTF model based on a set of underlying simultaneous autoregressive models (SAR). This complex but efficient BTF-SAR model combines several multispectral band limited spatial factors and range map sub-models to produce the required BTF texture space. The BTF-SAR model enables very high BTF space compression ratio, texture enlargement, and reconstruction of missing unmeasured parts of the BTF space.



Figure 7: A modelled wood texture mapped to the conch model.

### References

 Michal Haindl and Michal Havlíček. BTF Simultaneous Autoregressive Model. LNCS, Springer-Verlag, 2011.

<sup>&</sup>lt;sup>1</sup>Institute of Information Theory and Automation of the ASCR, Department of Pattern Recognition, havlimi2@utia.cz

 $<sup>^{2}</sup>$ Institute of Information Theory and Automation of the ASCR, Department of Pattern Recognition, haindl@utia.cz



 $7^{th}$ International Workshop on Data - Algorithms - Decision Making

# POSTER SESSION

November 28, 2011

Chairman: Jan Flusser

# Potts Model-Based Texture Synthesis

### <sup>1</sup>Remeš Václav , <sup>2</sup>Haindl Michal

Textures with several irregular components often occur in natural visual scenes. Some of these textures can be successfully represented by the Potts Markov random field model (PMRF) which is a multiclass generalization of the binary Ising MRF model. The PMRF model can be used not only to directly synthesize and enlarge a target texture without visible regularities and seams (Fig.15) but also as a building block for more complex compound MRF models [2]. This contribution presents a modification of the efficient Swendsen-Wang Markov chain Monte Carlo method [1]. The modified Swendsen-Wang sampler guarantees that the synthetic Potts MRF realizations have similar clusters size and similar cluster area ratios with the original target texture. The method works best on natural textures such as lichen covering stones, different flowers on a meadow, rust on a metallic plate, etc.




Figure 8: The lichen natural texture (left) and its synthesis.

- R.H. Swendsen, J-S. Wang. Nonuniversal critical dynamics in Monte Carlo simulations. Phys. Rev. Lett., vol. 58, no. 2, pp. 86–88, 1987.
- [2] M. Haindl, V. Havlíček. A Compound MRF Texture Model. Proceedings of the 20th ICPR 2010, pp. 1792-1795, IEEE Computer Society CPS,q 2010.

 $<sup>^1 {\</sup>rm Institute}$  of Information Theory and Automation of the ASCR, Department of Pattern Recognition & FIT ČVUT, remes@utia.cz

 $<sup>^{2}</sup>$ Institute of Information Theory and Automation of the ASCR, Department of Pattern Recognition, haindl@utia.cz

## Texture Recognition using Robust Markovian Features

## $^{1}$ Vácha Pavel , $^{2}$ Haindl Michal

We provide a thorough experimental evaluation of several state-of-the-art textural features on four representative and extensive image databases. Each of the experimental textural databases: ALOT, Bonn BTF, UEA Uncalibrated, and KTH-TIPS2 aims at specific part of real-world conditions that are encountered in acquisition of surface materials appearance, subsequently, represented as multispectral textures. More specifically, the textural features are evaluated in recognition under the following variations of acquisition conditions: illumination spectrum, illumination direction, viewpoint declination, and acquisition device. Example images, which demonstrate such a variation of material appearance, are displayed in Fig. 9.

The extensive experimental evaluation proves the outstanding reliable and robust performance of efficient Markovian textural features [1, 2], which were analytically derived from a wide-sense Markov random field causal model. These features systematically outperform leading alternatives as Gabor, Opponent Gabor, LBP, and LBP-HF textural features. Moreover, they even allow successful recognition of arbitrary illuminated samples using a single training image per material. Our features are successfully applied also for the recent most advanced textural representation in the form of 7-dimensional Bidirectional Texture Function (BTF).

The performance of Markovian textural features can be explored in interactive demonstrations, which are available online at http://cbir.utia.cas.cz/.



Figure 9: Example images from the ALOT dataset, each column shows images of the same material captured under different illumination spectrum, illumination direction, and viewpoint declination, respectively.

- [1] Pavel Vácha. Query by pictorial example. PhD thesis, Charles University in Prague, Prague, 2011. URL: http://cbir.utia.cas.cz/homepage/projects/phd\_thesis/vacha\_phd.pdf
- [2] Pavel Vacha and Michal Haindl. Image retrieval measures based on illumination invariant textural MRF features. In Nicu Sebe and Marcel Worring, editors, *Proceedings of ACM International Conference on Image and Video Retrieval, CIVR 2007*, pages 448–454. ACM, 9-11 July 2007.

<sup>&</sup>lt;sup>1</sup>Institute of Information Theory and Automation of the ASCR, Department of Pattern Recognition, vacha@utia.cas.cz

 $<sup>^{2}</sup>$ Institute of Information Theory and Automation of the ASCR, Department of Pattern Recognition, haindl@utia.cas.cz

## Iris Recognition

## <sup>1</sup>Krupička Mikuláš, <sup>2</sup>Haindl Michal

Iris is a structure in eye, which is considered to be one of the most trustworthy sources for human identification. As an internal organ it is well protected against damage and simultaneously it is visible from outside. The iris texture was also proved to be very stable during human aging process. Biometric systems based on iris recognition are already being used for passport-free border-crossings or as national ID system [2]. However currently used systems require wilful cooperation from identified person and carefully controlled environment. Iris recognition is a complex task, which consists of several main processing steps - mainly iris localization, iris features extraction, and classification. Each of these steps has obviously a decisive impact on the quality of final result. While iris localization have been widely researched already, the other two remaining problems have not been satisfactorily solved yet. The presented method benefits from using novel multispectral MRF based representation and outperforms alternative approaches on standard benchmarking data [1].

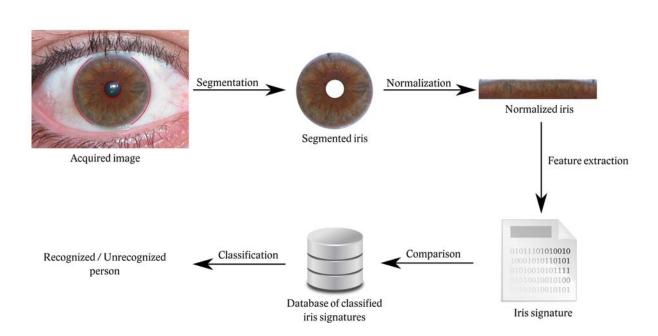


Figure 10: The iris recognition processing pipeline.

- H. Proenca, S. Filipe, R. Santos, J. Oliveira, L.A. Alexandre. The UBIRIS.v2: A Database of Visible Wavelength Iris Images Captured On-the-Move and At-a-Distance. IEEE Transactions on Pattern Analysis and Machine Intelligence, vol. 32, no. 8, pp. 1529 -1535, 2010.
- [2] H. Proenca. Iris Recognition: On the Segmentation of Degraded Images Acquired in the Visible Wavelength. IEEE Transactions on Pattern Analysis and Machine Intelligence, vol. 32, no. 8, pp. 1502 -1516, 2010.

 $<sup>^1 {\</sup>rm Institute}$  of Information Theory and Automation of the ASCR, Department of Pattern Recognition & FIT ČVUT, krupimik@utia.cz

 $<sup>^2</sup>$ Institute of Information Theory and Automation of the ASCR, Department of Pattern Recognition, *haindl@utia.cz* 

## Dynamic Texture Modelling

## $^1 {\rm Richtr} \ {\rm Radek} \ , \, ^2 {\rm Haindl} \ {\rm Michal}$

A simple and fast approach for synthesizing dynamic textures that realistically matches given colour texture appearance and the optic flow is presented. The method generalizes the previous work [1, 2] which works well for static textures to the dynamic textures domain. The method is based on overlapping tiling and subsequent minimum boundary cut. An optimal toroidal dynamic texture patch is created in each spatial and dynamic dimension, where it is derived from the optical flow of the modelled texture. The toroidal patch is created in the analytical step which is separated from the synthesis part. The method is extremely fast (both in the spatial as well as in the time dimension), works well for many types of natural dynamic textures, and it is very easy to implement.



Figure 11: Horizontally enlarged natural dynamic texture from the DynTex database [3].

- M. Haindl, M. Hatka, "A Roller Fast Sampling-Based Texture Synthesis Algorithm," in Proceedings of the 13th International Conference in Central Europe on Computer Graphics, Visualization and Computer Vision, Plzen, 2005, pp. 93-96, UNION Agency - Science Press.
- M. Haindl and M. Hatka, "BTF Roller," in *Proceedings of the Texture 2005*, Beijing, October 2005, pp. 89-94, IEEE Computer Society.
- [3] R. Peteri, S. Fazekas, M. J. Huiskes, "DynTex: A Comprehensive Database of Dynamic Textures," in *Pattern Recognition Letters*, Vol. 31, no. 12, 2010.

 $<sup>^1 {\</sup>rm Institute}$  of Information Theory and Automation of the ASCR, Department of Pattern Recognition, & FIT ČVUT, richtrad@utia.cz

 $<sup>^{2}</sup>$ Institute of Information Theory and Automation of the ASCR, Department of Pattern Recognition, haindl@utia.cz

## Progress in Supra-Bayesian Merging of Information

#### <sup>1</sup>Sečkárová Vladimíra

Everyday life in the world of statistics consists of computing various characteristics based on observations. In fact, computation is a merging process. That is why the merging of information given by different decision makers has become a popular topic in recent years and many procedures were developed towards it. Still, there are several issues which can not be overcome. The main and the most discussed problem is the incompleteness of given information. There are attempts trying to solve this problem by developing different methods, based on, e.g. reduction of the combination space by representing the notion of source redundancy or source complementarity [1] or Bayesian networks and factor graphs [2]. Altogether, they often lack one thing – they are usable only if the information is of unified form, e.g. data. But the expectation on a common form of provided data can be too restrictive demand on the sources.

The answer to issues mentioned above brings a Supra-Bayesian [3] merger: where the task of merging of the given pieces of information is expressed as a task of constructing a posterior probability mass function (pmf) or probability density function (pdf) for a fictitious decision maker. It consists of three main steps: transformation of given information into unified form, filling the places where the information is missing and finally merging of transformed and completed information.

In this paper we will focus on the discrete case - the built merger will be a posterior pmf. This may lead to an invalid conclusion, that given data should have a form of pmf. Such a restriction can easily be overcome, since there exist many tools for transforming the forms of input data considered in this paper, namely (conditional) expected values and realizations of random vectors, into pmfs. In the case when (conditional) pmfs of a random vector are given, no transformation step is needed. Once we have treated the incompatibility of the raw information pieces, we face the problem of incompleteness missing information. This will be solved by inserting the appropriate versions of a not-yet-constructed merger into the places where the information is missing. Now that the information has unified form and is complete, the previously mentioned Supra-Bayesian approach can easily be applied.

The final merger is then the result of the Bayesian methodology, where the Kerridge inaccuracy [4] is used as a loss function and the constrained maximum entropy principle [5] is used to determine its exact form. In this paper we give just a short version of the procedure leading to this merger, the extended version can be found in [6]. It is complemented by an important check of the solution's logical consistency: the final merger reduces to the standard Bayesian learning when the processed data meets standard conditions leading to it.

- [1] B. Fassinut-Mombot and J.B. Choquel. A new probabilistic and entropy fusion approach for management of information sources. *Information Fusion*, 5(1):35–47, 2004.
- [2] G. Pavlin, P. de Oude, M. Maris, J. Nunnik, and T. Hood. A multi-agent systems approach to distributed bayesian information fusion. *Information Fusion*, 11(3):267–282, 2010.
- [3] C. Genest and J. V. Zidek. Combining probability distributions: a critique and an annotated bibliography. With comments, and a rejoinder by the authors. *Stat. Sci.*, 1(1):114–148, 1986.
- [4] D.F. Kerridge. Inaccuracy and inference. J. R. Stat. Soc., Ser. B, 23:184–194, 1961.
- [5] J. E. Shore and R. W. Johnson. Axiomatic derivation of the principle of maximum entropy and the principle of minimum cross-entropy. *IEEE Trans. Inf. Theory*, 26:26–37, 1980.
- [6] V. Sečkárová. Supra-Bayesian Approach to Merging of Incomplete and Incompatible Data. In Decision Making with Multiple Imperfect Decision Makers Workshop at 24th Annual Conference on Neural Information Processing Systems, 2010.

<sup>&</sup>lt;sup>1</sup>ÚTIA AV ČR, Department of Adaptive Systems, seckarov@utia.cas.cz

#### 37

## Decentralization of Fully Probabilistic Control Design using Variational Bayes Approximation

## <sup>1</sup>Tichý Ondřej , <sup>2</sup>Šmídl Václav

We are concerned with design of decentralization control strategy for stochastic systems with global performance measure. Such a strategy is required e.g. for creation of a distributed control systems for traffic light signalization [1]. The technique of Fully Probabilistic Control Design (FPD) [2, 3] is capable of solving the task for centralized control strategy via Kullback-Leibler divergence (KLD) minimization. In this contribution, we propose a way for decentralization of FPD using the Variational Bayes (VB) approximation. This approximation is a well known technique of Bayesian estimation [4, 5] and it is based on approximation of the true posterior density by a product of conditionally independent densities, VB-marginals. The fundamental principle is again minimization of the KLD between a product of conditionally independent densities and the true posterior. Typically, the solution is found in the form of a set of implicit equations. Solution of the set can be found by an iterative algorithm in which evaluation of shaping parameters of each VB-marginal requires evaluation of moments from the remaining densities.

We design imperfect decision makers for control of the distributed system by imposing a conditional independence restriction on the control strategy. The resulting optimum is found to be equivalent to application of the VB approximation on the result of the FPD. The resulting strategy is thus computed iteratively. Each decision-maker computes its own strategy using moments from its neighbors that are obtained by means of communication. The original algorithm operates on the decision horizon that is common to all decision makers. At each time step of the horizon, the decision makers iterate the resulting strategy using VB approximation. When a consensus is reached they proceed backwards as is typical for FPD. The communication load under this scheme is however rather high. Therefore, we propose to use an alternative way of solution of the implied set of implicit equations. Specifically, the decision makers design their own strategy for the whole decision horizon with respect to moments obtained from the other decision makers. The VB iterations are run on moments of the joint densities on the whole horizon.

We apply this methodology to distributed control of a linear Gaussian system with two inputs and three outputs with quadratic loss function. Each input is controlled by one decision maker. We study convergence of the terminal loss of the decentralized algorithms to the terminal loss obtained by the centralized FPD solution. The first algorithm is found to be faster in convergence, however, the number of sent messages is much higher then that of the second algorithm.

- R. Negenborn, B. De Schutter, and J. Hellendoorn, "Multi-agent model predictive control for transportation networks: Serial versus parallel schemes," *Engineering Applications of Artificial Intelli*gence, vol. 21, no. 3, pp. 353–366, 2008.
- [2] M. Kárný, "Towards fully probabilistic control design," Automatica, vol. 32, no. 12, pp. 1719–1722, 1996.
- [3] M. Kárný and T. Kroupa, "Axiomatisation of fully probabilistic design," *Information Sciences*, 2010. conditionally accepted.
- [4] Z. Ghahramani and M. Beal, "Propagation algorithms for variational Bayesian learning," Advances in Neural Information Processing Systems, vol. 13, pp. 507–513, 2001.
- [5] V. Smídl and A. Quinn, The Variational Bayes Method in Signal Processing. Springer, 2005.

 $<sup>\</sup>label{eq:alpha} \ ^1 \text{Institute of Information Theory and Automation, department of Adaptive Systems, } \textit{otichy@utia.cas.cz}$ 

 $<sup>^{2}</sup>$ Institute of Information Theory and Automation, department of Adaptive Systems, *smidl@utia.cas.cz* 

## James-Stein Estimator: Aspects and Comparison

## <sup>1</sup>Bouček Václav , <sup>2</sup>Šimandl Miroslav

The first moment of a random variable called mean value is one of the most important statistics. Calculation of this value is a very important task appearing in state estimation, signal processing and control of stochastic systems[1]. Here, the stress will be laid on estimating the mean of a normally distributed random variable and admissibility of the estimators of the mean.

The estimator is inadmissible if there is another estimator with less or equal expected mean squared error from true value of the estimated parameter with strict inequality holding for some parameter. The estimator is admissible if it is not inadmissible[2].

The mean is the best estimate of a random variable with respect to minimizing mean squared error. But in many cases the mean is unknown, and the problem of finding the unknown mean arises. Sample mean is the best linear unbiased estimate of the unknown mean in terms of the minimum squared error[3,4]. The question is whether this estimator stays admissible without the requirement of unbiasedness and linearity of the estimator.

Stein[5] was able to prove that for dimension of the unknown mean greater than 2, the sample mean is not the admissible estimator. After that he, with his college James, invented a new estimator of the mean, called the James-Stein estimator[6]. It is a better estimator of the mean than the sample mean with respect to the mean squared error, which, however, is biased.

In this poster the James-Stein estimator and some of its variants will be introduced. The comparison of the James-Stein estimator with the sample mean will be made using several experiments. Further, inadmissibility of the sample mean will be shown. Also the derivation of the James-Stein estimator will be outlined.

- [1] Andrew H. Jazwinski. Stochastic Processes and Filtering Theory. Academic Press, 1970.
- [2] E.L. Lehmann, George Casella. Theory of Point Estimation, Second Edition. Springer, 1998.
- [3] George Zyskind, Frank B. Martin. On Best Linear Estimation and a General Gauss-Markov Theorem in Linear Models with Arbitrary Nonnegative Covariance Structure. SIAM Journal on Applied Mathematics, Vol. 17, No. 6, 1190–1202, 1969.
- [4] David Harville. Extension of the Gauss-Markov Theorem to Include the Estimation of Random Effects. The Annals of Statistics, Vol. 4, No. 2, 384–395, 1976.
- [5] Charles Stein. Inadmissibility of the Usual Estimator for the Mean of a Multivariate Normal Distribution. Third Berkeley Symp. on Math. Statist. and Prob., Vol. 1 (Univ. of Calif. Press), 197–206, 1956.
- [6] W. James, Charles Stein. Estimation with Quadratic Loss. Proc. Fourth Berkeley Symp. on Math. Statist. and Prob., Vol. 1 (Univ. of Calif. Press), 361–379, 1961.

<sup>&</sup>lt;sup>1</sup>University of West Bohemia, Department of Cybernetics, *boucekv@kky.zcu.cz* 

<sup>&</sup>lt;sup>2</sup>University of West Bohemia, Department of Cybernetics, *simandl@kky.zcu.cz* 

## Superfast Superresolution

## <sup>1</sup>Šroubek Filip , <sup>2</sup>Kamenický Jan , <sup>3</sup>Milanfar Peyman

We propose a fast algorithm for solving the inverse problem of resolution enhancement (superresolution). Robustness is achieved by a non-linear regularizer and an iterative method based on variable splitting is used to obtain an equivalent linear formulation. Special attention is paid to fast implementation using the Fourier transform. An additive and multiplicative half-quadratic linearization scheme are compared and we show that the additive form [2] is superior as all operations can be implemented in the frequency domain using the FFT. In particular, we show that a degradation operator (downsampling) can be implemented in the frequency domain [1] and that all computations can be performed very efficiently without losing robustness. To our knowledge, this is the first attempt towards a very fast SR algorithm, which retains favorable edge-preserving properties of non-linear regularizers.

	$400 \times 300$	$800 \times 600$	$1600 \times 1200$
Multiplicative form	4.1s	11.1s	43.0s
Additive form	0.5s	1.6s	6.0s

Table 1: Average speed of one iteration for different image sizes with superresolution factor of 2. The additive form with the proposed implementation is by far superior to the multiplicative form in terms of time complexity.

- M. D. Robinson, C. A. Toth, J. Y. Lo, and S. Farsiu. Efficient fourier-wavelet super-resolution. *IEEE Transactions on Image Processing*, 19(10):2669–2681, 2010.
- [2] Junfeng Yang, Wotao Yin, Yin Zhang, and Yilun Wang. A fast algorithm for edge-preserving variational multichannel image restoration. SIAM J. Img. Sci., 2:569–592, May 2009.

 $<sup>^1\</sup>mathrm{UTIA}$  AS ČR, Dept. of Image Processing, sroubekf@utia.cz

 $<sup>^2 \</sup>mathrm{UTIA}$  AS ČR, Dept. of Image Processing, kamenik@utia.cz

 $<sup>^3 \</sup>mathrm{University}$  of California Santa Cruz, USA,  $\mathit{milanfar@ucsc.edu}$ 

## Removing the Artifacts from Artwork Cross-Section Images

 $^1$ Beneš Miroslav ,  $^2$ Zitová Barbara ,  $^3$ Blažek Jan ,  $^4$ Hradilová Janka ,  $^5$ Hradil David

We present a recent achievement in the image data preprocessing in the Nephele system for art conservation [1]. In order to improve the quality of the data segmentation (dividing the image into meaningful segments) we have to deal with often low quality input images due to the data acquisition process and the sample preparation, respectively. We propose a method for automatic removal of the artifacts from artwork cross-section images of samples, acquired during the painting material research before actual conservation is performed.

The input image data acquired during the material research - microscopic images of minute surface samples - are often damaged due to grinding of the polyester resin in which the samples are embedded. The grinding forms noisy artifacts in the background. The images are acquired in several modalities. Stratigraphy (learning about painting layers) is usually studied in visible spectrum (VIS) and ultraviolet spectrum (UV) images, where the UV analysis makes use of the luminescence. The images from electron microscope (SEM) further extend the data set.

The proposed method exploits the properties of common Fourier transform [2]. The artifacts are omnipresent and in form of parallel lines. Therefore a considerable amplitude response can be observed in the amplitude spectrum of the transform. The response is automatically found and masked. After applying inverse Fourier transform the artifacts are completely or at least significantly diminished (see figure 12).

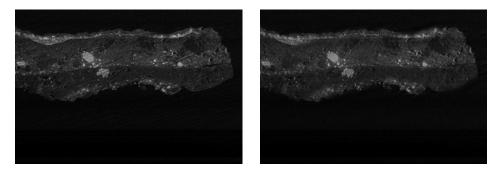


Figure 12: The SEM images before (left) and after (right) the enhancement

The algorithm was tested on all three modalities coming from ALMA image data set (ALMA - Academic Laboratory of Materials Research of Paintings). Generally its performance was quite satisfactory, but the results in case of UV images were poor.

Also a different area of cultural heritage can exploit the performance of the proposed method, processing of infrared (IR) images of old paintings. The IR light enables to see hidden underdrawing, which capture the painter's original intentions. Unfortunately, IR backlighting captures also the canvas structure and its inhomogeneity. The algorithm helps to remove them and simplifies further analysis.

- M. Beneš et al. The Image Processing System for Art Specimens: Nephele. Proceedings of 14th European Signal Processing Conference EUSIPCO, 1–5, 2006.
- [2] R. L. Easton Jr. and R. L. Easton. Fourier Methods in Imaging. John Wiley & Sons, 2010.

<sup>&</sup>lt;sup>1</sup>Institute of Information Theory and Automation of the AS CR, *benem9am@utia.cas.cz* 

<sup>&</sup>lt;sup>2</sup>Institute of Information Theory and Automation of the AS CR, *zitova@utia.cas.cz* 

<sup>&</sup>lt;sup>3</sup>Institute of Information Theory and Automation of the AS CR, blazek@utia.cas.cz

 $<sup>^4</sup>$  Academic Laboratory of Materials Research of Paintings, Academy of Fine Arts, janka@avu.cz

<sup>&</sup>lt;sup>5</sup>Institute of Inorganic Chemistry of the AS CR, *hradil@iic.cas.cz* 

## Detection of Elliptical Particles in Atomic Force Microscopy Images

 $^1{\sf Sedl}{\acute{{\sf a}}}{\check{{\sf r}}}$  Jiří ,  $^2{\sf Z}{\sf itov}{\acute{{\sf a}}}$  Barbara ,  $^3{\sf K}{\sf ope}{\check{{\sf c}}}{\sf ek}$  Jaromír ,  $^4{\sf Todorciuc}$  Tatiana ,  $^5{\sf K}{\sf ratochvílov}{\acute{{\sf a}}}$  Irena

We introduce an effective method for detection and measurement of elliptical particles in atomic force microscopy (AFM) images. AFM imaging [1] is utilized in physics for scanning surfaces: the value of each pixel reflects the height of the surface at corresponding coordinates. Each sample analyzed in our project consisted of approximately elliptical, similarly sized particles. Particles in such a sample can be characterized by the average length and width of a statistically significant number of particles. The proposed method is based on segmentation of salient particles and approximation of their shapes by ellipses (see Fig. 15); the length and width of each particle are estimated by the major and minor axes, respectively. The method is robust to noise distortions typical of AFM images. Its performance was tested on AFM images of phenylpyridyldiketopyrrolopyrrole (PPDP) [2]. Results indicated that values measured manually by an expert can be computed fast by the automatic method instead. A detailed description of the proposed method is given in [3].




Figure 13: (a) An AFM image of a PPDP sample. (b) The surface of the AFM image after blurring (detail). (c) Approximation of the surface of salient particles by ellipsoids (detail). (d) Approximation of the shape of salient particles by ellipses.

- V.L. Mironov: Fundamentals of SPM. Russian Academy of Sciences, Institute for Physics of Microstructures, Nizhniy Novgorod, 2004.
- [2] O. Salyk, J. Vyňuchal, I. Kratochvílová, T. Todorciuc, J. Pavluch, P. Toman: Study of phenylpyridyldiketopyrrolopyrrole interaction with hydrogen in gas and in acids, *Dyes and Pigments*, 207:10, 2327-2333, 2010.
- [3] J. Sedlář, B. Zitová, J. Kopeček, T. Todorciuc, I. Kratochvílová: Detection of Elliptical Particles in Atomic Force Microscopy Images, *ICASSP 2011: IEEE International Conference on Acoustics*, Speech, and Signal Processing, Praha, CZ, 2011.

<sup>&</sup>lt;sup>1</sup>Academy of Sciences of the Czech Republic, Institute of Information Theory and Automation, *sedlar@utia.cz* <sup>2</sup>Academy of Sciences of the Czech Republic, Institute of Information Theory and Automation, *zitova@utia.cz* <sup>3</sup>Academy of Sciences of the Czech Republic, Institute of Physics, henced@fueue

<sup>&</sup>lt;sup>3</sup>Academy of Sciences of the Czech Republic, Institute of Physics, *kopecek@fzu.cz* 

<sup>&</sup>lt;sup>4</sup>Academy of Sciences of the Czech Republic, Institute of Physics, todorciuct@yahoo.com

 $<sup>^5\</sup>mathrm{Academy}$  of Sciences of the Czech Republic, Institute of Physics,  $\mathit{krat@fzu.cz}$ 

## EEG/fMRI Analysis Enhancement using EEG Data Processing

## <sup>1</sup>Lamoš Martin , <sup>2</sup>Labounek René , <sup>3</sup>Jan Jiří

Electroencephalography (EEG) and functional magnetic resonance imaging (fMRI) are two most common techniques used in neuroscience research [1]. Currently, there is a growing interest to analyse simultaneous measured data from both modalities. The main motivation is to achieve the best time (by EEG) and spatial (by fMRI) resolution for the analysed data. This paper describes how EEG data processing may enhance analysis of EEG/fMRI.

All of the fMRI/EEG data was collected during the experiment which was focused on attention monitoring (oddball with distractor paradigm). The paradigm is based on very short stimulating impulses represented by pictures of symbols on the display. A patient has to press the button in case of symbol X is shown (Target) and does nothing in case of symbol O (Frequent) or any other symbol (Distractor). Targets and Distractors are uncommon on the contrary to Frequent events. The fMRI data was acquired on 1.5 T MR scanner with following set-up: Gradient Echo sequence, axial orientation, TE = 40 ms, TR = 3 s,  $64 \times 64 \times 17$  voxels. The 32-electrode EEG was measured simultaneously with fMRI compatible equipment and preprocessed with BrainVision and SPM8 software.

EEG preprocessing in BrainVision software contains suppression of gradient (caused by MR scanner) and pulse (caused by heart) artefacts. Thereafter the data is converted to SPM format file and processed in SPM8 software. Electrocardiogram channel is removed at first than data is downsampled to 200 Hz and filtered with bandpass filter 0.5-30 Hz. When data is epoched and averaged baseline is also corrected. First step of the preprocessing fMRI data is realignment when scans are realigned by rotation and translation. After that the fMRI dataset is coregistered to reference anatomical image. Spatial normalisation to MNI space is useful for potential group analysis. The last step is smoothing which normalises the distribution of the dataset.

Source EEG signal from the region of interest (ROI) is obtained by 3D source reconstruction which is divided into four consecutive steps. Source space modelling creates head meshes describing the boundaries of different head compartments based on the Montreal Neurological Institute (MNI) template. EEG electrode positions is transformed to match the template head. Thereafter EEG data is coregistered into the structural MRI space. Next step is forward computation which refers to computing for each of the dipoles on the cortical mesh the effect it would have on the sensors. We use EEG Boundary Element Method (BEM) model that is included in SPM8. Finally, the inverse reconstruction problem is solved by Multiple Sparse Priors (MSP) algorithm to get signal from ROI.

The source EEG signal is adjusted into the model signal for fMRI statistical analysis [2]. It includes resampling to the required length and convolution with the hemodynamic response function. Currently, we can perform fMRI analysis using general linear model (GLM) [1]. The calculation is based on the linear regression analysis which assumes that the blood oxygenation level dependent signal is a linear summation of the constant element, multiple of model functions and a vector of residues. Model signals (regressors) in typical fMRI analysis are comprised of information about motion artifacts and stimulation function (if design of the experiment includes stimulation). We extend number of model signals in the GLM by adding the adjusted source EEG signal from ROI as the one of regressors. It allows us to be more specific about spatial localisation in the brain (considering ROI) with proper contrast vector selection.

We demonstrate the technique for enhancing the analysis of the EEG/fMRI by implementation of EEG data processing into the fMRI statistical analysis based on GLM.

- [1] S. A. Huettel et al. Functional Magnetic Resonance Imaging, 2nd ed. Sinauer Associates, Inc, 2009.
- S. Vulliemoz et al. Continuous EEG source imaging enhances analysis of EEG-fMRI in focal epilepsy. NeuroImage, 49:3219–3229, 2010.

 $<sup>^{1}{\</sup>rm Brno}\ {\rm University}\ {\rm of}\ {\rm Technology},\ {\rm Department}\ {\rm of}\ {\rm Biomedical}\ {\rm Engineering},\ {\it xlamos01@stud.feec.vutbr.cz}$ 

 $<sup>{}^2</sup> Brno \ University \ of \ Technology, \ Department \ of \ Biomedical \ Engineering, \ xlabou01@stud.feec.vutbr.cz$ 

<sup>&</sup>lt;sup>3</sup>Brno University of Technology, Department of Biomedical Engineering, *jan@feec.vutbr.cz* 

## Retinal Image Processing and Possibilities of Automated Diagnosis

<sup>1</sup>Kolář Radim , <sup>2</sup>Odstrčilík Jan , <sup>3</sup>Jan Jiří , <sup>4</sup>Malinský Miloš , <sup>5</sup>Harabis Vratislav

The nowadays advanced fundus cameras can acquire images with high signal to noise ratio, high resolution and large field of view without need of pupil dilatation. Therefore, this imaging technique is ideal for screening application for many retinal diseases. This contribution summarizes the methods, which are used for automatic processing and analysis of retinal images. Here is an example of the most occurring retinal diseases and their specific expression on retina, which can be diagnosed by fundus camera:

- glaucoma (nerve fiber losses, 'geometry' of optic disc);
- diabetic retinopathy (microaneurysm, exudates);
- (age related) macular degeneration (specific spots and pigmentation in macula region);
- ischemic optic neuropathy (low contrast optic disc);
- choroidal neovascularization (changes around optic disc, new blood-vessels);
- Best disease ('orange spots' in macula region);

The suggested automatic processing pipeline then must include several image processing methods and approaches from pattern recognition:

- correction of non-uniform illumination [1];
- image contrast equalization and enhancement [1];
- segmentation of:
  - optic disc [4];
  - macula;
  - blood vessels [2];
  - pathologies (hard/soft exudates, microaneurysm, hemorrhages, retinal nerve fibers losses etc.);
- extraction of diagnostic parameters, e.g. feature extraction;
- decision making;
- visualization;

In a case of temporal fundus image series (long-term or short term) the registration has to be applied to follow up the retinal changes during disease progression or treatment [3].

- R. Kolar, at al. Illumination Correction and Contrast Equalization in Colour Fundus Images 19th European Signal Processing Conference (EUSIPCO-2011), 298-302, 2011
- J. Odstrcilik et al. Retinal Nerve Fiber Layer Analysis via Markov Random Fields Texture Modelling 18th European Signal Processing Conference (EUSIPCO-2010), 1650-1654, 2010
- [3] R. Kolar et al. Retinal Image Registration using Local Phase Correlation Proceedings of Biosignal 2010: Analysis of Biomedical Signals and Images, 20:1-7, 2010
- [4] M. Malinsky, at el. Localization of the Optic Nerve Head in Colour Fundus Images Proceedings of Biosignal 2008: Analysis of Biomedical Signals and Images, 19:1-7, 2008

 $<sup>^1{\</sup>rm Brno}$ University of Technology, Department of Biomedical Engineering, kolarr@feec.vutbr.cz

 $<sup>{}^{2}\</sup>text{Brno University of Technology, Department of Biomedical Engineering, } xodstr02@stud.feec.vutbr.cz$ 

 $<sup>^3{\</sup>rm Brno}$  University of Technology, Department of Biomedical Engineering, jan@feec.vutbr.cz

 $<sup>{}^{4}\</sup>text{Brno University of Technology, Department of Biomedical Engineering, } xmalin09@stud.feec.vutbr.cz$ 

<sup>&</sup>lt;sup>5</sup>Brno University of Technology, Department of Biomedical Engineering, *harabis@feec.vutbr.cz* 

## Fast 3D Simulation for Ultrasound Transmission Tomography

 $^1\mathsf{Fousek}$  Jan ,  $^2\mathsf{Ji}\check{\mathsf{r}}\mathsf{i}\mathsf{k}$  Radovan ,  $^3\mathsf{Ruiter}$  Nicole ,  $^4\mathsf{Jan}$  Ji $\check{\mathsf{r}}\mathsf{i}$ 

The ultrasound transmission tomography is a promising alternative to X-Ray imaging modality in medical diagnostic systems, however the reconstruction algorithms are still subject of research. During the development of these algorithms it is crucial to have access to testing data and it is not always possible or desired to obtain data from real system.

The simulations of the ultrasound propagation employing the Finite Element Method, or Finite Differences Method to solve the Helmholtz equation turned out to be computationally very demanding even for a fraction of the USTC system and infeasible for the whole system. Therefore we have developed a simulation tool based on following approximations:

- **Discretization of the simulated volume** the volume describing the shape and material properties of the depicted phantom is discretized into regular voxels (cubes) representing areas with homogeneous material properties.
- Straight propagation the ultrasonic pulses are modeled along straight line between sending and receiving transducer assuming a spherical wave.
- **Point transducers** the shape and size of the transducers is neglected in the simulation, however the effects the heterogeneous radiation characteristic of the transducers can be defined by the user as a function of angle-dependent frequency response.
- Scattering effects to simulate the reflection/scattering effects the volume is filled with large number of scattering points and the propagation of the ultrasonic pulse is computed for the first-order scattering paths (sender-scatterer-receiver).

We have decoupled the computations of the direct paths and the scatterer paths to enable better distribution of workload and to improve the data locality. The simulation is embarrassingly parallel with respect to the particular rays. The resulting application is written in Matlab and publicly available <sup>5</sup>. The computations were performed on the machines of Czech national grid MetaCentrum using PBS to describe and schedule the parallel jobs. As a result we were able to perform simulation of the full USCT system [1] with 3.5 millions of sender-receiver combinations, 10000 scatterers and cube voxels of size approximately 3 mm.

## References

 H. Gemmeke, and N.V. Ruiter. 3D ultrasound computer tomography for medical imaging. Nuclear Instruments and Methods in Physics Research Section A: Accelerators, Spectrometers, Detectors and Associated Equipment, 580:1057–1065, 2007.

<sup>&</sup>lt;sup>1</sup>Masaryk University, Faculty of Informatics, *izaak@mail.muni.cz* 

<sup>&</sup>lt;sup>4</sup>Brno University of Technology, The Faculty of Electrical Engineering and Communication, *jan@feec.vutbr.cz* <sup>5</sup>http://www.fi.muni.cz/xfous/USCT

## Evaluation of Ultrasound-Speed Transmission Tomography

 $^1{\sf J}$ iřík Radovan ,  $^2{\sf Peterlík}$  Igor ,  $^3{\sf Fousek}$  Jan ,  $^4{\sf Ruiter}$  Nicole ,  $^5{\sf Jan}$  Jiří

Ultrasound computer tomography (USCT) is an imaging modality developed for breast cancer diagnosis. Due to the complexity of the ultrasound-field interaction with the imaged object, this modality is still in the reasearch phase. The imaged object is imersed in a water tank and surrounded by ultrasound transducers, which emit and receive ultrasound wave. The tissue parameters that can be reconstructed from the measured radiofrequency signals are reflectivity, sound speed and attenuation. This contribution is focused on sound-speed imaging. The known sound-speed reconstruction techniques in USCT are inherently 2D because they are used for 2D image reconstruction from data acquired using a ring of transducers (2D USCT setup). Here, a fully 3D method is presented and evaluated. It is intended for a 3D USCT system [1], where the transducers are distributed on a 3D surface. Such a setup brings several challenges: 1. the transducer distribution is sparse due to technical limitations of the number of transducers, 2. small SNR, due to small transducer size, 3. high computational and memory demands [2].

These challenges are approached using total-variation algebraic reconstruction, synthetic aperture focusing and parallel implementation. The limits of this imaging scheme is tested on real and mostly simulated data. The tests illustrate the achievable contrast for different lesion types.

- N.V. Ruiter, M. Zapf, T. Hopp, R. Dapp, G. Göbel and H. Gemmeke. 3D USCT. European Radiology, 19:913–918, 2009.
- [2] R. Jirik, I. Peterlik, J. Jan, N. Ruiter, M. Zapf. 3D regularized speed-map reconstruction in ultrasound transmission tomography. 2009 IEEE Ultrasonics Symposium, 2272–2275, 2009.

<sup>&</sup>lt;sup>1</sup>University of Technology, Department of Biomedical Engineering, *jirik@feec.vutbr.cz* <sup>2</sup>University of Technology, Department of Biomedical Engineering, *peterlik@gmail.com* 

 $<sup>^3</sup>$ University of Technology, Department of Biomedical Engineering, jan@fousek.net  $^4$ Karlsruhe Institute of Technology, nicole.ruiter@kit.edu

<sup>&</sup>lt;sup>5</sup>University of Technology, Department of Biomedical Engineering, *jan@feec.vutbr.cz* 

# Gold Standard Database to Support Evaluation of Fundus Image Segmentation Methods

## $^1 \mathsf{Odstr\check{c}il}\acute{k}$ Jan , $^2 \mathsf{Kol}\acute{a}\check{r}$ Radim , $^3 \mathsf{Jan}$ Jiří , $^4 \mathsf{Budai}$ Attila

Digital imaging using fundus camera is widely considered as an integral part of medical examination in ophthalmology. Common fundus images contain various regions (objects) of interest which can be useful for diagnosis [1]. One of these objects is the blood vessel tree. Thus, segmentation of retinal vessels is in focus of many international researchers, since accurate and precise extraction of blood vessels is even a pretty challenging image processing task. However, all recent authors evaluates performance of vessel segmentation methods using famous, but now quite old database DRIVE [2], containing only low-resolution (565 x 584 pixels) images. Thus, quantitative evaluation of the methods is so far limited.

Hence, we created a new publicly available high-resolution fundus image database of healthy and pathological retinas. This database resulted from a long-term cooperation between Department of Biomedical Engineering at Brno University of Technology, Czech Republic, and Pattern Recognition Lab at the University of Erlangen- Nuremberg, Germany. We want to support comparative studies on automatic segmentation algorithms on retinal images and provide a novel opportunity to researchers working in the field of retinal image processing to evaluate their vessel segmentation methods. The database is available online at the website: "http:// www5.informatik.uni-erlangen.de/research/data/fundus-images".

The database contains currently three sets of fundus images of healthy (H), glaucomatous (G) and diabetic retinopathy (DR) retinas. The H set contains 15 images of healthy patients without any retinal pathology. The DR set consists of 15 images with pathological changes, such as neovascular nets, hemorrhages, bright lesions, spots after laser treatment, etc. The G group includes 15 images of patients with glaucoma in advanced stage appearing with focal and also diffuse nerve fiber layer loss. All fundus images were acquired by the mydriatic fundus camera CANON CF-60 UVi equipped with EOS-20D digital camera with the 60 degrees field of view (FOV). The pixel resolution of each image is 3504 x 2336 pixels. The images were taken at the collaborative Tomas Kubena's Ophthalmology Clinic, Zlin, Czech Republic. The vascular tree for each image was manually segmented as a ground truth by three experts working in the field of retinal image processing (Fig. 1).





Figure 14: Image "14\_g.jpg" from the group of glaucomatous retinas with corresponding hand-labeled gold standard

In the future, we intend to add further gold standard data to help the evaluation of segmentation algorithms aimed to differentiate between arteries and veins and measuring blood vessel diameters. Furthermore, we plan to expand the database to support evaluation of methods focused on other tasks in the area of retinal image processing, e.g. glaucoma diagnosis, segmentation of optic disc, fovea and detection of vessel bifurcations and crossings).

- Tyler M. E., Saine P. J., Benett T. J. Practical retinal photography and digital imaging techniques, Butterworth-Heinemann, 2003, p. 222. ISBN 0-7506-7371-0.
- [2] J. Staal, M. D. Abramoff, M. Niemeijer, M. A. Viergever and B. van Ginneken Ridge-based vessel segmentation in color images of the retina, IEEE Trans. Med. Imag., vol. 23, no. 4, pp. 501-509, Apr. 2004.
  - <sup>1</sup>Brno University of Technology, Department of Biomedical Engineering, odstrcilik@feec.vutbr.cz
  - <sup>2</sup>Brno University of Technology, Department of Biomedical Engineering,
  - <sup>3</sup>Brno University of Technology, Department of Biomedical Engineering,

 $<sup>^4 {\</sup>rm Graduate}$ School in Advanced Optical Technologies (SAOT), Erlangen, Germany, <br/> attila.budai@informatik.uni-erlangen.de

## Blind Deconvolution and Superresolution for Mobile Phones

 $^1\mathsf{K}\mathsf{amenick}\acute{\mathsf{y}}$  Jan ,  $^2\check{\mathsf{S}}\mathsf{roubek}$  Filip ,  $^3\mathsf{F}\mathsf{lusser}$  Jan

Current mobile devices are usually equipped with low-budget cameras with low quality optics and sensors. Therefore, digital images acquired by these cameras are generally deteriorated by noise and blur and may have effective resolution lower than the number of pixels. The task of image restoration is the recovery of a noise-free and sharp image with possibly higher spatial resolution from one or several such input images. For achieving all these tasks together, an image restoration framework performing registration, denoising, deblurring and possibly resolution enhancement (in case of pictures with sufficient quality) is used [1, 2]. The main contribution of this work is the effective and fast implementation of these algorithms in the form of a real working application running either remotely on a dedicated server or (in special cases) directly on the mobile phone (for an example, see Fig. 15).

Hardware demands of the computational process are still very high. Therefore the acquired images are automatically transferred to a remote server where the computation is performed, which is significantly faster. In the case of a smart-phone with build-in gyroscopes, the convolution kernels can be estimated directly from the measured motion during acquisition. The deconvolution can be then computed much faster even directly on the smart-phone.




Figure 15: Multichannel blind deconvolution example: (top) input images, (bottom) deconvolution result

- F. Šroubek, G. Cristóbal, J. Flusser. A unified approach to superresolution and multichannel blind deconvolution. *IEEE Trans. Image Processing*, 16(9):2322–2332, September 2007.
- [2] J. Kamenický. Effective image restoration algorithms for mobile devices. Dissertation thesis, 2011.

<sup>&</sup>lt;sup>1</sup>UTIA AS CR, Image Processing, kamenik@utia.cz

 $<sup>^2 \</sup>mathrm{UTIA}$  AS CR, Image Processing,  $\mathit{sroubekf@utia.cz}$ 

<sup>&</sup>lt;sup>3</sup>UTIA AS CR, Image Processing, *flusser@utia.cz* 

## Numerical Analysis of the Rebellious Voter Model

## <sup>1</sup>Swart Jan M. , <sup>2</sup>Vrbenský Karel

The rebellious voter model, introduced by Sturm and Swart (2008), is a variation of the standard, onedimensional voter model, in which types that are locally in the minority have an advantage. It is related, both through duality and through the evolution of its interfaces, to a system of branching annihilating random walks that is believed to belong to the "parity-conservation" universality class. We present an analysis of numerical data for the rebellious voter model and for a closely related one-sided version of the model. Both models appear to exhibit a phase transition between noncoexistence and coexistence as the advantage for minority types is increased. For the one-sided model (but not for the original, two-sided rebellious voter model), it appears that the critical point is exactly a half and two important functions of the process are given by simple, explicit formulas, a fact for which we have no explanation.

#### References

 Jan M. Swart, Karel Vrbenský Numerical Analysis of the Rebellious Voter Model Journal of Statistical Physics, 5: 873–899, 2010.

 $<sup>^1 \</sup>rm \acute{U}TIA$  SI, swart@utia.cas.cz

<sup>&</sup>lt;sup>2</sup>ÚTIA SI, vrbensky@utia.cas.cz

## Forward Simulation of Ultrasonic Fields: A Summary

 $^{1}$ Hemzal Dušan ,  $^{2}$ Jan Jiří ,  $^{3}$ Jiřík Radovan ,  $^{4}$ Peterlík Igor ,  $^{5}$ Roleček Jiří ,  $^{6}$ Fousek Jan ,  $^{7}$ Začal Jiří

The contribution summarizes techniques, applied for direct forward simulation of ultrasonic (US) fields in ultrasonic computed tomography (USCT) during the Data-Algorithms-Decision making (DAR) project, 2006-2011. Under the image processing section of the project, the simulations were pursued in connection with development of the image reconstruction techniques for the generation I experimental USCT setup, as built in Karlsruhe Institute for Technology, Germany [1]. The main simulation techniques discussed were:

- direct 4D harmonic synthesis of pulsed signals from steady state components for generalised wave equation [2]-[6]
- analytic propagation of US rays within FEM [7]
- wave envelope technique simulation of simple US sources field
- US analogue of Zoeppritz coefficients for pressure field amplitude and intensity propagation [8]

The specific properties, advantages and drawbacks of the individual techniques are pointed out.

- Stotzka R., Wurfel J., Muller T.O., Gemmeke H.: Medical imaging by ultrasound computer tomography, in SPIEs Internal Symposium Medical Imaging 2002, 2002, pp. 110-119.
- [2] Začal J., Hemzal D., Jan J., et al.: Comparison of Wave-Equation Based Versus Measurement-Processing Transducer Calibration for Ultrasonic Transmission Tomography, in Proc. 28th IEEE EMBS, New York (USA) 2006, pp. 2754 - 2757, ISBN 14244-0033-3
- [3] Začal J., Hemzal D., Jan J., et al.: Simulation Checks in Ultrasonic Computed Tomography, in Proc. 29th IEEE EMBS, Lyon (France) 2007, pp. 731-734, ISBN 1-4244-0788-5
- [4] Hemzal D., Peterlík I., Roleček J., Jan J., Ruiter N., Jiřík R.: 3D Simulation of Diffraction in Ultrasonic Computed Tomography, in Proc. 30th IEEE EMBS, Vancouver (Canada), 2008, pp. 454 -457, ISBN 978-1-4244-1815-2
- [5] Roleček, J.; Hemzal, D.; Jan, J.; Peterlík, I.: Wave Equation Based Simulation of 3D Field in USCT. Analysis of Biomedical Signals and Images 19(1) 2008, pp. 214-219. ISSN: 1211-412X.
- [6] Hemzal, D.; Peterlík, I.; Jan, J.; Roleček, J.: Experimental Simulations of Ultrasonic Field Time-Development in 3D Ultrasonic Transmission Tomography. in Proc. ITAB, Larnaca (Cyprus) 2009, pp. 50-54.
- [7] Hemzal D., Jiřík R., Jan J.: Analytic Ray Propagation in FEM modelling of Ultrasonic Transmission Tomography, applied for IWSSIP conference, Vienna 2012
- [8] Jonášová E: Ultrasound propagation in foliaceous tissues (in Czech), bachelor thesis, Masaryk University 2009, http://is.muni.cz/th/211201/prif\_b/

 $<sup>^1 {\</sup>rm Masaryk}$ University, Brno, hemzal@physics.muni.cz

<sup>&</sup>lt;sup>2</sup>University of Technology, Brno

<sup>&</sup>lt;sup>3</sup>University of Technology, Brno

<sup>&</sup>lt;sup>4</sup>University of Technology, Brno

<sup>&</sup>lt;sup>5</sup>University of Technology, Brno

<sup>&</sup>lt;sup>6</sup>University of Technology, Brno

<sup>&</sup>lt;sup>7</sup>University of Technology, Brno

## List of Authors

Ajgl Jiří		17
Beneš Miroslav		
Blažek Jan		
Boček Pavel		
Bouček Václav		
Budai Attila		
Dedecius Kamil		
Dvořák Antonín		
Filip Jiří		
Flusser Jan		
Fousek Jan		/
Gazárek Jiří		
Guy, Tatiana V.		
Haindl Michal		
Harabis Vratislav		
Hatabis Viatislav		
Havlíček Michal		
Havinček Michai		/
Herda Zdeněk		
Hobza Tomáš		
Holčapek Michal		
Hradil David		
Hradilová Janka		
Jan Jiří1		
Jiřík Radovan		
Kamenický Jan		·
Kárný, Miroslav		
Kleiter Gernot D		
Klimeš Cyril		9
Kolář Radim		3, 47
Kopeček Jaromír		$\dots 41$
Kratochvílová Irena		41
Krupička Mikuláš		34
Kubečka Libor		12
Кирка Јіří		8
Labounek René		42
Lamoš Martin		
Machan Jaroslav		19
Malinský Miloš		
Mikeš Stanislav		
Morales Domingo		
Odstrčilík Jan		
Pardo Leandro	/	/
Pavelková Lenka		
Peterlík Igor		'
Peyman Milanfar		
Procházka Jaroslav		
Remeš Václav		
Richtr Radek		
Richtf Radek		
Ruiter Nicole		· ·
Sečkárová Vladimíra		/
Sedlář Jiří		
Straka Ondřej		
Swart Jan M		48

Šimandl Miroslav	
Šmídl Václav	
Šorel Michal	
Šroubek Filip	$\dots 11, 39, 47$
Štěpnička Martin	
Tichavský Petr	
Tichý Ondřej	
Tichý Tomáš	6
Todorciuc Tatiana	
Tomanová Iva	
Vavříčková Lenka	7
Vácha Pavel	27, 33
Vlach Milan	
Vomlel Jiří	
Vrbenský Karel	
Začal Jiří	
Zitová Barbara	

## <u> Výzkumné centrum Data – Algoritmy – Rozhodování</u>

**Výzkumné centrum Data – Algoritmy – Rozhodování (DAR)** bylo založeno v roce 2005 v rámci programu MŠMT Výzkumná centra PP2 – DP01 (č. p. 1M6798555601; CEP 1M0572). Je tvořeno těmito subjekty:

- Ústav teorie informace automatizace AV ČR, v.v.i.
- Ostravská univerzita v Ostravě, Ústav pro výzkum a aplikace fuzzy modelování
- Vysoké učení technické v Brně, Fakulta elektrotechniky a komunikačních technologií, Ústav biomedicínského inženýrství
- Západočeská univerzita v Plzni, Fakulta aplikovaných věd
- Empo Praha, spol. s r. o.
- Compureg Plzeň, s. r. o.
- ELTODO, dopravní systémy, s. r. o. (do 31.12.2009)
- OASA COMPUTERS, s. r. o.
- DELTAX Systems, a. s. (od 1.8.2009 Telefónica O2 Business Solutions, spol. s.r.o.)
- ŠKODA AUTO, a.s. (od 1.1.2010)

Ediční řada **Interní publikace DAR** je určena pro rychlé předávání poznatků vznikajících v rámci činnosti Výzkumného centra Data – Algoritmy – Rozhodování. Obsahuje rukopisy článků a příspěvků na konference, výzkumné zprávy, dokumentaci pořádaných odborných akcí a další pracovní materiály s omezenou distribucí. Autoři plně odpovídají za obsah jejich textů.

## <u>Research Centre Data – Algorithms – Decision Making</u>

**Research Centre Data – Algorithms – Decision Making** was established in 2005 due to support program of Ministry of Education, Youth and Sports. It is created by following institutions:

- Institute of Information Theory and Automation of the Academy of Sciences of the Czech Republic
- University of Ostrava, Institute for Research and Applications of Fuzzy Modelling
- Brno University of Technology, Faculty of Electrical Engineering and Communication, Department of Biomedical Engineering
- University of West Bohemia, Faculty of Applied Science
- Empo Praha, spol. s r. o.
- Compureg Plzeň, s. r. o.
- ELTODO, dopravní systémy, s. r. o. (till 31.12.2009)
- OASA COMPUTERS, s. r. o.
- DELTAX Systems, a. s. (from 1.8.2009 Telefónica O2 Business Solutions, spol. s.r.o.)
- ŠKODA AUTO, a.s. (from 1.1.2010)

Reports series **Interní publikace DAR** is intended for a quick transfer of knowledge produced by activites of Research Centre Data - Algorithms - Decision Making. It includes manustripts of papers and conference contributions, research reports, documentations of organised scientific events and other working prints with limited distribution. The autors are fully responsible for contents of their texts.

Internet: http://dar.site.cas.cz